Custom Options 2016-2017 Catalog



































































TABLE OF CONTENTS



Section I: Disclaimers

Section II: Streetside wall

- CPR seat details
- Dual CPR seats details
- Captain seat details
- Full cabinet

Section III: Curbside wall

- Squad bench details
- Mobility seat details
- Dual captain seats details
- Squad bench with cabinet details

Section IV: Front wall

- Crawl-through details
- Pass-through details
- Walk-through details

DNET Price List



DISCLAIMERS




Demers makes every effort to maintain the accuracy and quality of the information provided in this Custom Options Catalog. However, Demers cannot guarantee and assumes no legal liability or responsibility for the accuracy or completeness of the information provided. The information contained in this catalog is for general guidance only. You should always develop your sales sheet and send to Demers for engineering validation to the feasibility of the custom options according to the specific configuration required by the customer.

Should there be any discrepancies between the sales sheet and these drawings; the sales sheet will take precedence. These drawings are subject to change by engineering during the construction process of the vehicle. Dimensional data for information only.

The copyright of all content in this catalog is owned by Demers and/or the various manufacturers of our equipment. Demers catalog in part or whole cannot be changed, reproduced, stored in or transmitted onto any website or social media without the prior written consent from Demers.





CPR 17

DEMAND DEMERS.

CPR 19

CPR 16

STREETSIDE

MX164 • MX170 • MXP170



Full cabinet 03

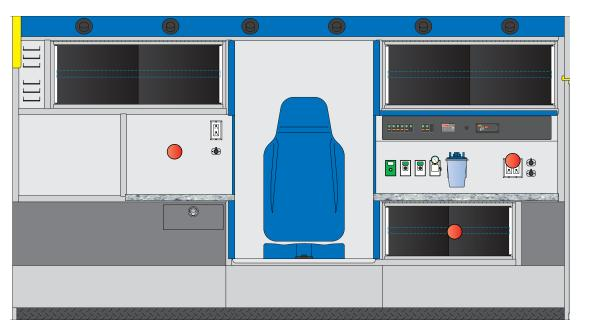
Full cabinet 02

DEMAND DEMERS.

Full cabinet 04

Full cabinet 01

CPR 01





Descriptions

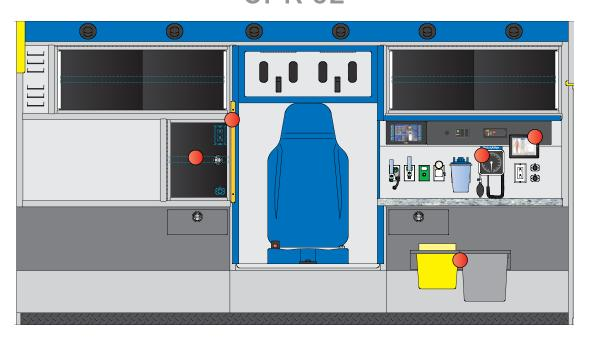
NS-INT-SS-0001 • Full cardiac monitor cavity with full height S3 compartment Reduce storage space inside S3 compartment

Additional storage cabinet below front action area with restocking feature and sliding windows
 Reduce storage space inside S2 compartment

NS-ELEC-0003 • Additional 120 Vac outlet

NS-INT-SS-0002







Descriptions

NS-INT-SS-0004 • Additional storage cabinet with vertical hinged door

Available with full height S3 compartment No cardiac monitor available on streetside

NS-ACC-0005 • Additional I.V. pole

NS-ACC-0006 • Waste & sharps with support bracket, surface mount

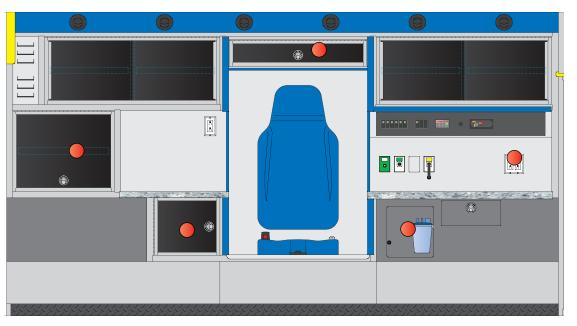
NS-ACC-0007 • Sphygmomanometer

NS-ACC-0008 • Universal support for ePCR tablet





CPR 03





Descriptions

NS-INT-SS-0009 • Additional storage cabinet below rear action area with vertical hinged door Delete storage drawer NS-INT-SS-0010

• Storage cabinet with restocking feature only, no sliding window

• Additional storage cabinet above CPR seat with flip-up door Not KKK

NS-INT-SS-0012 • Move suction canister below front action area

Relocate storage drawer forward

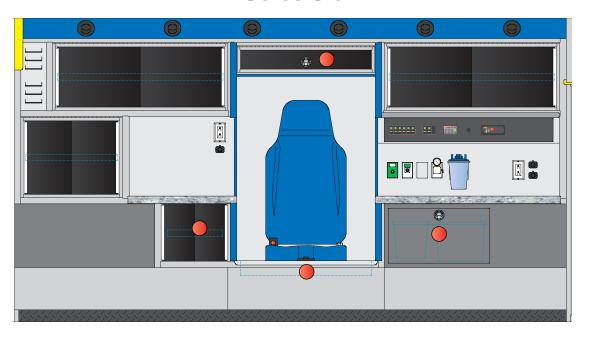
NS-ELEC-0003 Additional 120 Vac outlet



NS-INT-SS-0011



CPR 04





Descriptions

NS-INT-SS-0013 • Additional storage cabinet below rear action area with sliding windows

Delete storage drawer

NS-INT-SS-0011 \bullet Additional storage cabinet above CPR seat with flip-up door Not KKK

• Drawer with waste & sharps containers below front action area

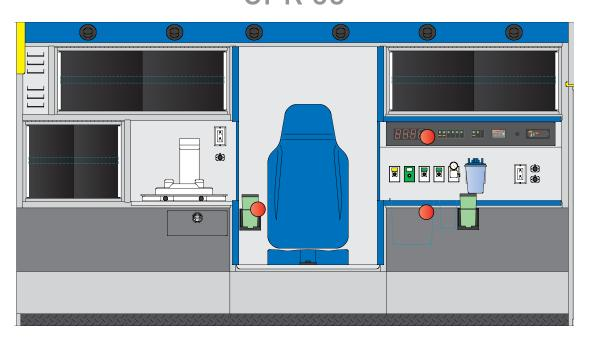
Reduce storage space inside S2 compartment Delete standard drawer

NS-INT-SS-0015 • Storage under CPR seat



NS-INT-SS-0014





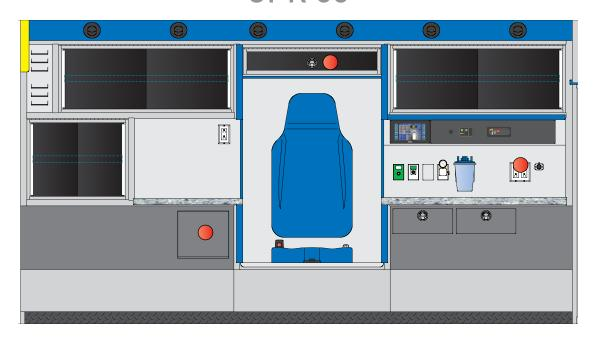


Descriptions

NS-INT-SS-0016 • Waste & sharps containers recessed in front action area countertop Reduce storage space inside S2 compartment

NS-ELEC-0017 • Digital clock integrated in rear streetside console

NS-ACC-0018 • Foldable cup holder





Descriptions

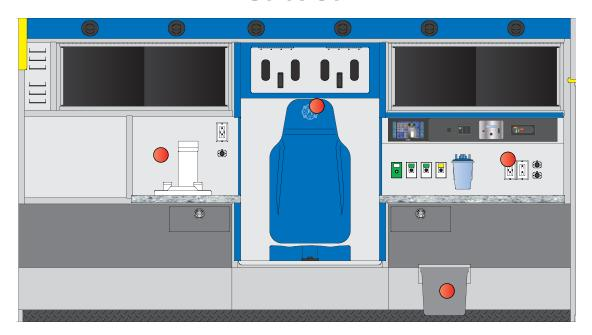
NS-INT-SS-0011 \bullet Additional storage cabinet above CPR seat with flip-up door Not KKK

NS-INT-SS-0019 • Flip-down waste container located rear action area

Move storage drawer below front action area

NS-ELEC-0003 • Additional 120 Vac outlet

CPR 07





Descriptions

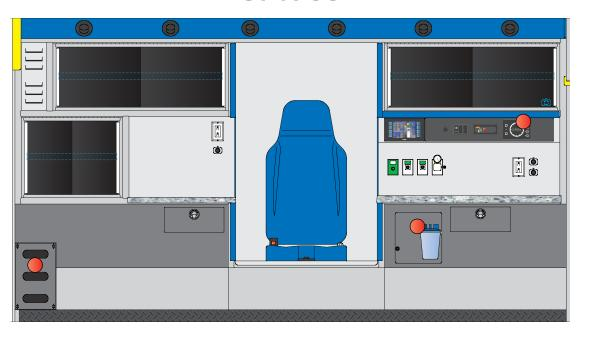
NS-INT-SS-0001 • Full cardiac monitor cavity with full height S3 compartment Reduce storage space inside S3 compartment

NS-ACC-0020
 Waste with support bracket, surface mount
 NS-ELEC-0021
 Additional 120 Vac outlet with USB ports

NS-ACC-0022 • Embossed logo on backrest



CPR 08





Descriptions

NS-INT-SS-0023 • 3 gloves box holders recessed at the rear end of the medical cabinet

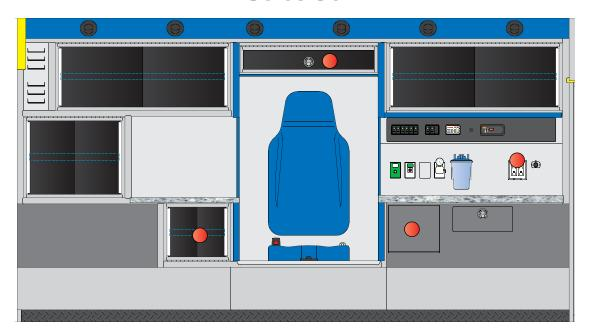
> Not completely recessed inside cabinet (1") Reduce the length of the rear heat diffuser

NS-INT-SS-0012 • Move suction canister below front action area

Relocate storage drawer forward

NS-ELEC-0024 • Time manager integrated in rear streetside console

CPR 09





Descriptions

NS-INT-SS-0025 • Additional storage cabinet below rear action area with restocking feature and sliding windows Delete storage drawer

• Additional storage cabinet above CPR seat with flip-up door NS-INT-SS-0011 Not KKK

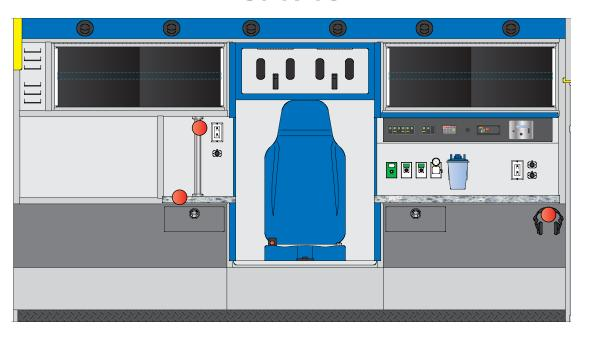
NS-INT-SS-0026 • Flip-down waste container located front action area Move storage drawer forward

 Additional 120 Vac outlet NS-ELEC-0003





CPR 10





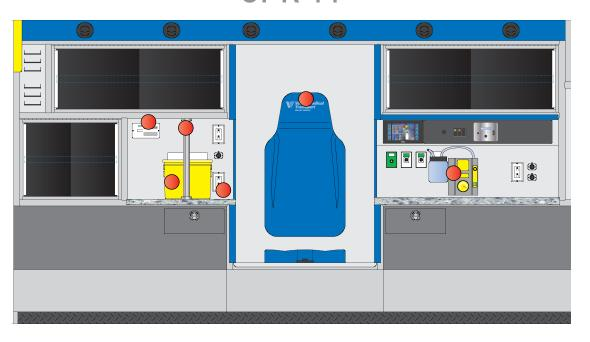
Descriptions

NS-INT-SS-0027 • Smal rear action area with full height S3 compartment

Not enough space for cardiac monitor

NS-ACC-0005 • Additional I.V. pole

NS-ELEC-0028 • Fire communication headset

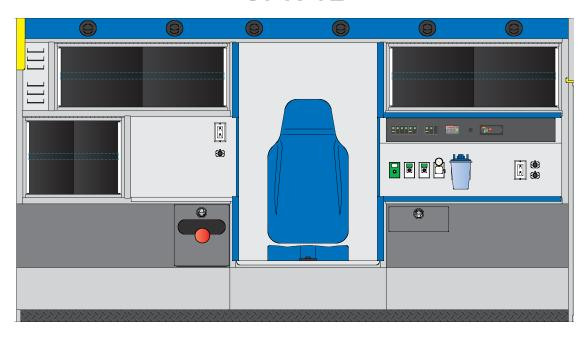




Descriptions

NS-ACC-0029	• Additional sharps container with bracket
NS-ACC-0030	• Replace standard suction by Impact 324 Suction
NS-ACC-0003	Additional 120 Vac outlet
NS-ACC-0031	Carbon monoxide detector
NS-ACC-0022	• Embossed logo on backrest
NS-ACC-0005	Additional I.V. pole

CPR 12



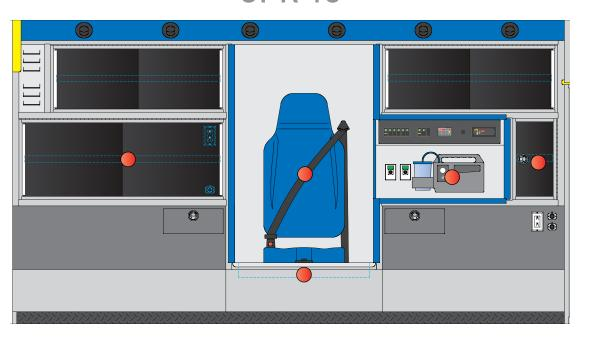


Descriptions

NS-INT-SS-0032

• Recessed sharps container below rear action area Delete storage drawer







Descriptions

NS-INT-SS-0033 • CPR seat with 3-points safety belt

NS-INT-SS-0034 • XL rear storage cabinet, mid-height

Delete the rear action, no cardiac monitor

NS-INT-SS-0035 • Additional storage cabinet, front action area

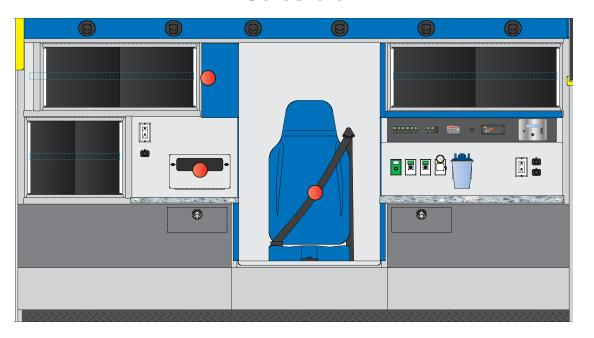
The in/out access for S1 compartment must be relocated The 120Vac & 12Vdc outlets must be relocated

NS-INT-SS-0015 • Storage under CPR seat

NS-ACC-0036 • Replace standard suction by SSCOR suction device



CPR 14





Descriptions

NS-INT-SS-0033

• CPR seat with 3-points safety belt

NS-INT-SS-0037

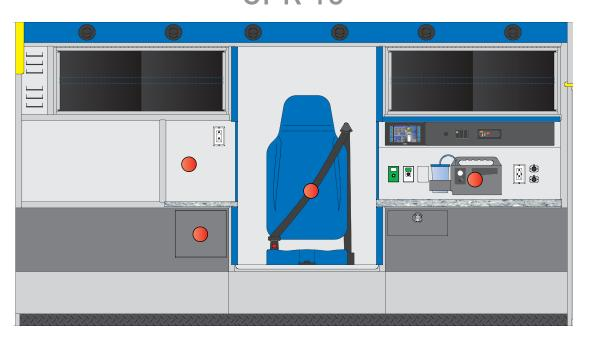
• Angle storage cabinet above rear action area
Same storage space as standard configuration

NS-INT-SS-0038

• Recessed sharps container in rear action area

Only available for 2 quart sharps container 85031 Relocate 120Vac and 12Vdc outlets





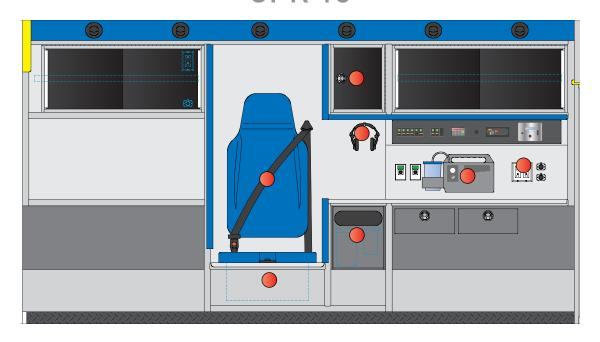


Descriptions

NS-INT-SS-0033 • CPR seat with 3-points safety belt
 NS-INT-SS-0027 • Smal rear action area with full height S3 compartment Not enough space for cardiac monitor
 NS-INT-SS-0039 • Flip-down waste container located rear action area Delete storage drawer
 NS-ACC-0036 • Replace standard suction by SSCOR suction device









Descriptions

NS-INT-SS-0033 • CPR seat with 3-points safety belt

Additional cabinet to extended front action area countertop with recessed waste & sharps containers

The CPR seat has been moved toward rear Move storage drawer below front action area

NS-INT-SS-0041 • Additional storage cabinet with vertical hinged door

Only available with NS-INT-SS-0040

NS-INT-SS-0042 • XL storage under CPR seat

Only available with NS-INT-SS-0040

NS-ACC-0036 • Replace standard suction by SSCOR suction device

NS-ELEC-0028 • Fire communication headset

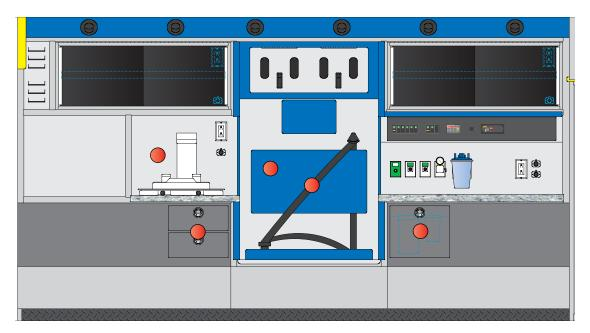
NS-ELEC-0003 • Additional 120 Vac outlet

DEMAND DEMERS.

NS-INT-SS-0040



CPR 17





Descriptions

NS-INT-SS-0033 • CPR seat with 3-points safety belt

NS-INT-SS-0001 • Full cardiac monitor cavity with full height S3 compartment Reduce storage space inside S3 compartment

NS-INT-SS-0014 • Drawer with waste & sharps containers below front action area

Reduce storage space inside S2 compartment Delete standard drawer

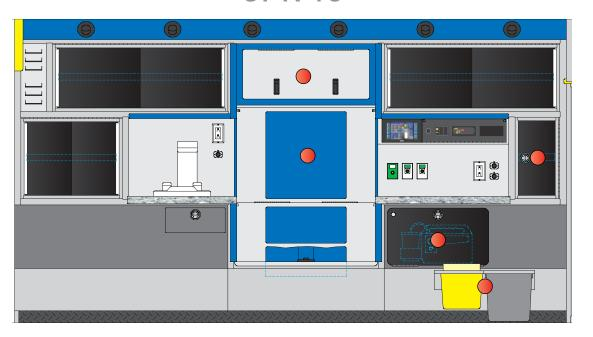
NS-INT-SS-0043 • Two storage drawers below rear action area

NS-INT-SS-0044 • XL cushions for CPR seat

Delete ergonomic backrest









Descriptions

NS-INT-SS-0045 • Fold down CPR backrest to extend countertop

Not available ergonomic backrest Not available with 3-pts, 5-pts and 6-pts safety belts

NS-INT-SS-0046 • Recessed SSCOR suction device below front action area, with flip-down door

Reduce storage space inside S2 compartment Delete storage drawer

NS-INT-SS-0047 • Additional storage cabinet above CPR seat (glove holder style)

NS-INT-SS-0035 • Additional storage cabinet, front action area

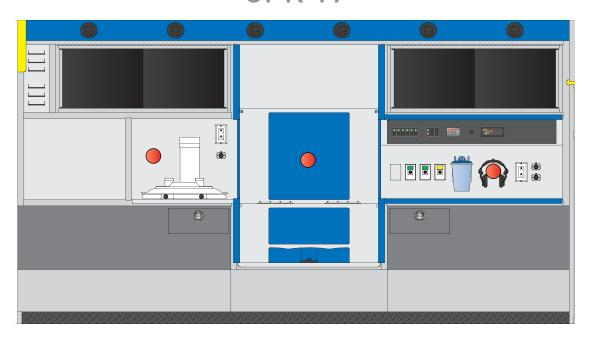
The in/out access for S1 compartment must be relocated

The 120Vac & 12Vdc outlets must be relocated

NS-ACC-0006 • Waste & sharps with support bracket, surface mount









Descriptions

NS-INT-SS-0045 • Fold down CPR backrest to extend countertop

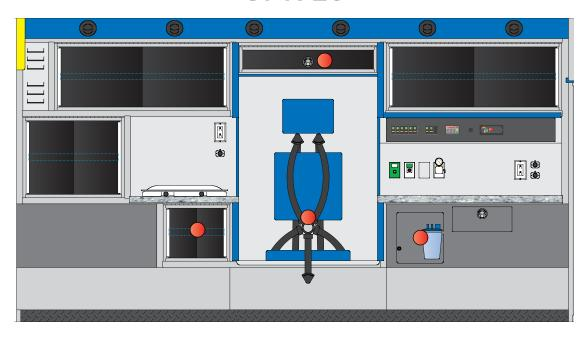
Not available ergonomic backrest Not available with 3-pts, 5-pts and 6-pts safety belts

NS-INT-SS-0001 • Full cardiac monitor cavity with full height S3 compartment

Reduce storage space inside S3 compartment

NS-ELEC-0028 • Fire communication headset

CPR 20





Descriptions

NS-INT-SS-0048 • CPR seat with 5-points safety belt

No ergonomic backrest available with 5-pts

NS-INT-SS-0025 • Additional storage cabinet below rear action area with restocking feature and sliding windows

Delete storage drawer

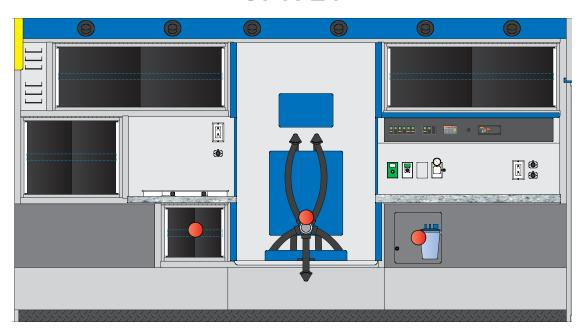
NS-INT-SS-0012 • Move suction canister below front action area Relocate storage drawer forward

 Additional storage cabinet above CPR seat with flip-up door Not KKK



NS-INT-SS-0011

CPR 21





Descriptions

NS-INT-SS-0048 • CPR seat with 5-points safety belt

No ergonomic backrest available with 5-pts

NS-INT-SS-0025 • Additional storage cabinet below rear action area with restocking feature and sliding windows

Delete storage drawer

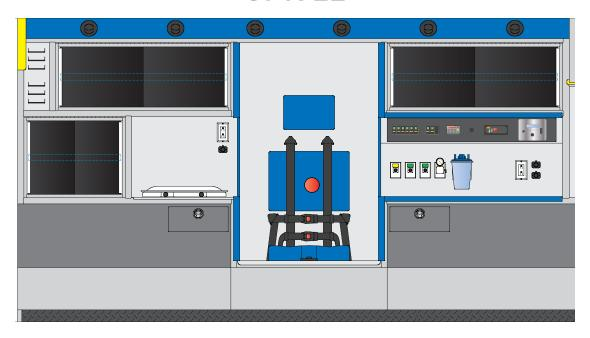
 Move suction canister below front action area Delete storage drawer



NS-INT-SS-0049



CPR 22



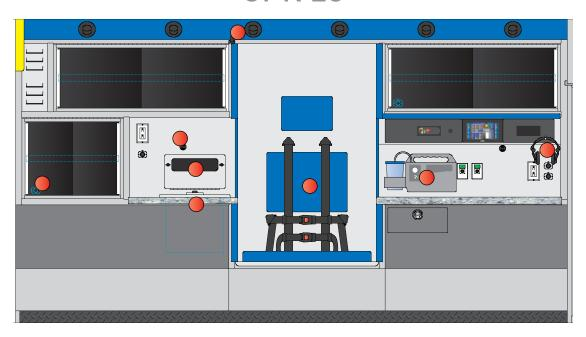


Descriptions

NS-INT-SS-0050

CPR seat with 6-points safety belt

No ergonomic backrest available with 6-pts





Descriptions

NS-INT-SS-0050 • CPR seat with 6-points safety belt

No ergonomic backrest available with 6-pts

NS-INT-SS-0038 • Recessed sharps container in rear action area

Only available for 2 quart sharps container 85031

Relocate 120Vac and 12Vdc outlets

NS-ACC-0036 • Replace standard suction by SSCOR suction device

NS-ELEC-0028 • Fire communication headset

NS-ACC-0051 Additional anchor to secure cardiac monitor

NS-ACC-0052 • Additional I.V. hook

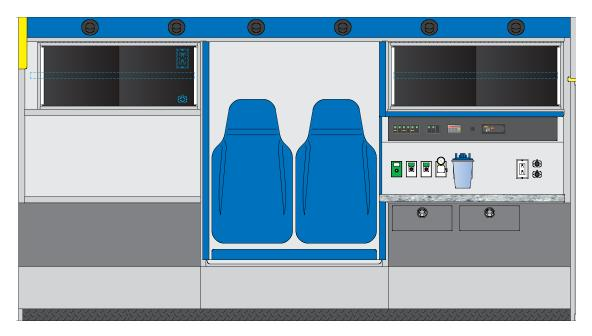
NS-INT-SS-0053 • Storage recessed in rear action area countertop

• Additional 12 Vdc outlet NS-ELEC-0054

DEMAND DEMERS.



Dual CPR 01





Descriptions

Regular Option

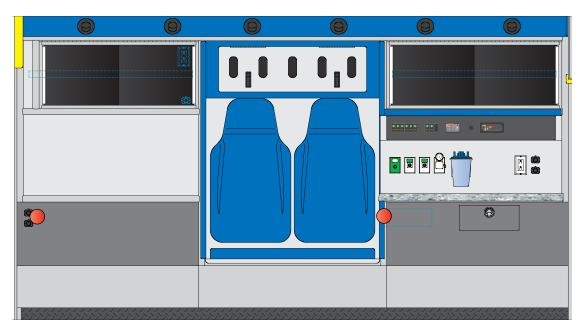
• Dual CPR seat is available with full height S3 compartment

No cardiac monitor available with dual CPR seat





Dual CPR 02





Descriptions

NS-ELEC-0054

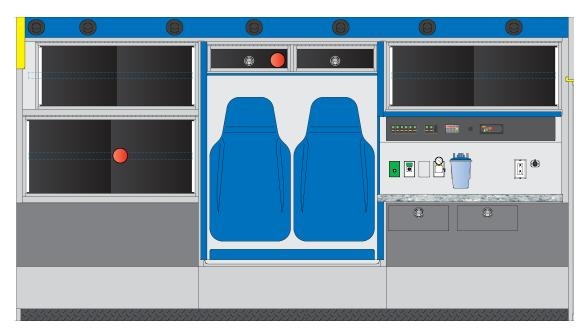
• Additional 12 Vdc outlet

NS-INT-SS-0055

• Storage drawer to face toward the CPR seat



Dual CPR 03





Descriptions

NS-INT-SS-0056

• Two additional storage cabinets above CPR seat with flip-up door Not KKK

Only available with Dual CPR and Captain CPR configurations

NS-INT-SS-0057

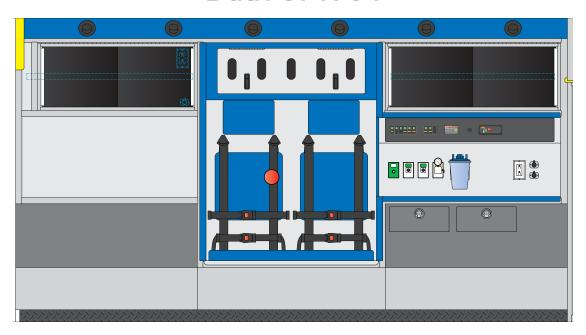
 \bullet XL rear storage cabinet, mid-height, with dual CPR seats

Not available with full height S3 compartment





Dual CPR 04





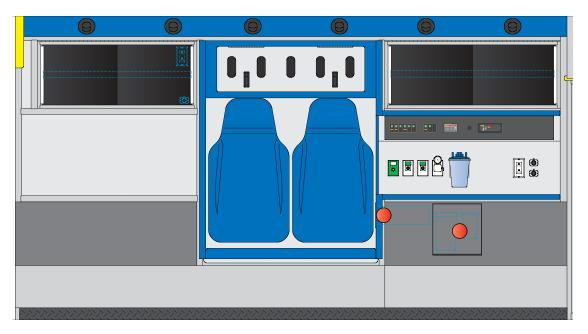
Descriptions

NS-INT-SS-0056

• Dual CPR seats with 6-points safety belt



Dual CPR 05





Descriptions

NS-INT-SS-0055

• Storage drawer to face toward the CPR seat

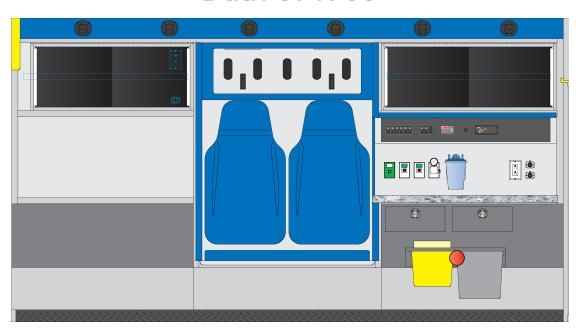
NS-INT-SS-0057

• Flip-down waste & sharps containers below front action area Delete storage drawer





Dual CPR 06





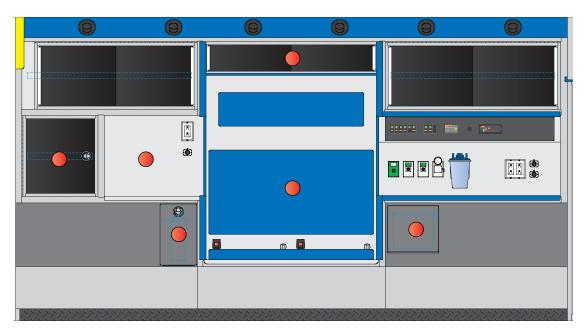
Descriptions

NS-ACC-0006

• Waste & sharps with support bracket, surface mount



Dual CPR 07





Descriptions

NS-INT-SS-0058 • Additional storage cabinet above CPR seat with sliding windows Not KKK

NS-INT-SS-0059 • Flip-down waste container below front action area

Delete storage drawer

NS-INT-SS-0060 • Flip-down sharps container below rear action area

Delete storage drawer

NS-INT-SS-0061 • Full lenght backrest cushions and headrest cushions

• Full cardiac monitor cavity with full height S3 compartment, for Dual CPR seat Reduce storage space inside S3 compartment

• Additional rear storage cabinet with vertical hinged door, mid-height

Reduce storage space inside S3 compartment Only available with NS-INT-SS-0062

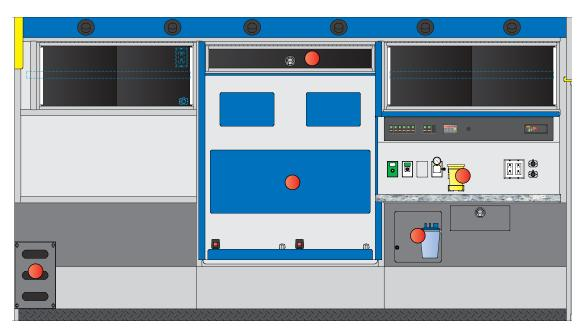
DEMAND DEMERS.

NS-INT-SS-0062

NS-INT-SS-0063



Dual CPR 08





Descriptions

NS-INT-SS-0011 \bullet Additional storage cabinet above CPR seat with flip-up door Not KKK

NS-INT-SS-0023 • 3 gloves box holders recessed at the rear end of the medical cabinet

Not completely recessed inside cabinet (1") Reduce the length of the rear heat diffuser

NS-INT-SS-0064 • Full lenght backrest cushions

NS-INT-SS-0012 • Move suction canister below front action area

Relocate storage drawer forward

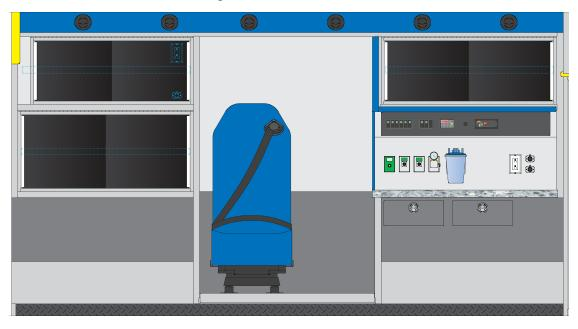
NS-ACC-0029 • Additional sharps container with bracket

NS-ACC-0003 • Additional 120 Vac outlet

DEMAND DEMERS.



Captain CPR 01





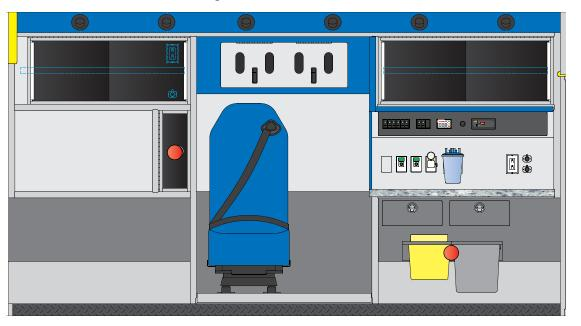
Descriptions

Regular Option

• Captain CPR seat is available with standard or full height S3 compartment No cardiac monitor available with captain CPR seat



Captain CPR 02



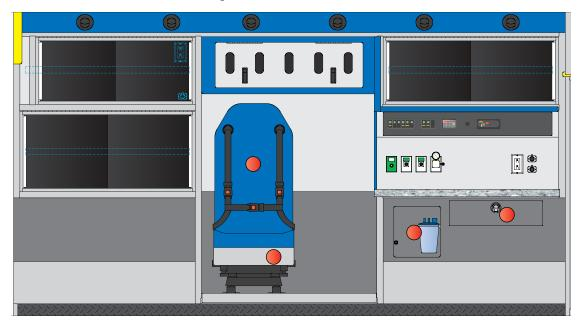


Descriptions

NS-INT-SS-0065 • Additional storage cabinet with vertical hinged door, mid height Available with full height S3 compartment

NS-ACC-0006 • Waste & sharps with support bracket, surface mount

Captain CPR 03





Descriptions

NS-INT-SS-0066

• Captain chair with 4-points safety belt (no more available)

NS-ACC-0067

• Front stainless steel protector on captain chair

NS-INT-SS-0068

• XL storage drawer below front action area

NS-INT-SS-0012

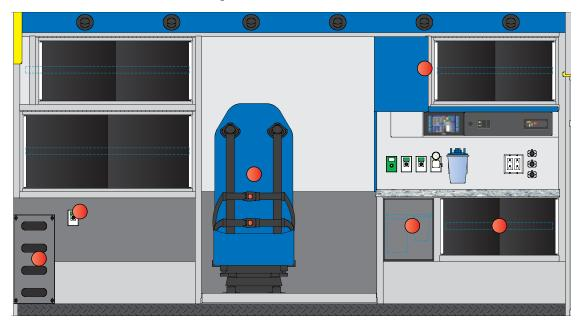
• Move suction canister below front action area

Relocate storage drawer forward





Captain CPR 04





Descriptions

NS-INT-SS-0069 • Captain chair with 6-points safety belt

NS-INT-SS-0070 • 4 gloves box holders recessed at the rear end of the medical cabinet

Not completely recessed inside cabinet (1") Reduce the length of the rear heat diffuser

NS-OXY-0071 • Additional oxygen outlet

NS-INT-SS-0057 • Flip-down waste & sharps containers below front action area

Delete storage drawer

NS-INT-SS-0002 • Additional storage cabinet below front action area with restocking feature and sliding windows

Reduce storage space inside S2 compartment

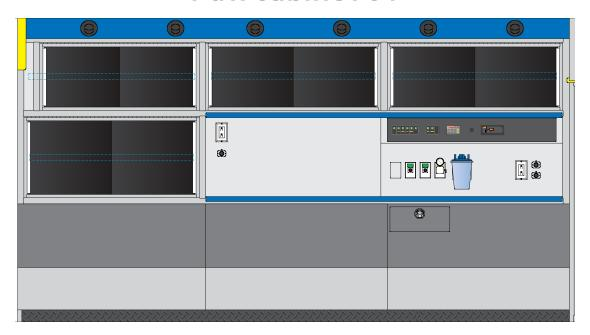
NS-INT-SS-0072 • Angle storage cabinet above front action area

Reduce storage space inside cabinet Reduce space for console

DEMAND DEMERS.



Full cabinet 01





Descriptions


Regular Option

• Full cabinet is available with standard or full height S3 compartment Cardiac monitor is available with full cabinet





Full cabinet 02





Descriptions

NS-INT-SS-0073

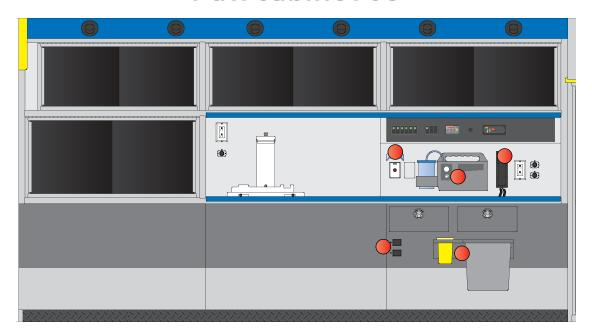
Additional storage cabinet with restocking feature and sliding windows, mid height
 No cardiac monitor available
 Relocation of the exhaust fan vents

NS-INT-SS-0074

• Additional storage cabinet with restocking feature and sliding windows, below countertop level



Full cabinet 03



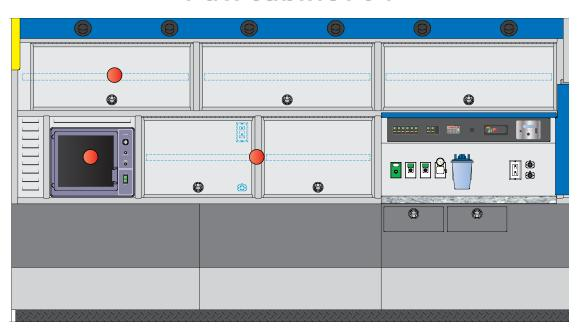


Descriptions

NS-OXY-0075
 Polycarbonate protector above oxygen outlet
 NS-ELEC-0076
 Additional incubator 12 Vdc outlet
 NS-ELEC-0077
 Two-way intercom, telephone style
 NS-ACC-0006
 Waste & sharps with support bracket, surface mount
 NS-ACC-0036
 Replace standard suction by SSCOR suction device



Full cabinet 04





Descriptions

NS-INT-SS-0078 • Storage cabinet with aluminium flip-up door No sliding windows

NS-INT-SS-0079 • Two additional storage cabinets with aluminium flip-up door, mid height

No cardiac monitor available

Relocation of the exhaust fan vents

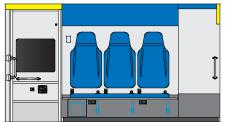
NS-INT-SS-0080 • Blanket warmer unit recessed in cabinet



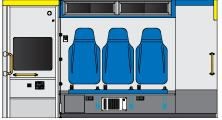


CUSTOM CONFIGURATION

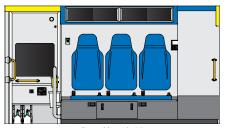
CURBSIDE



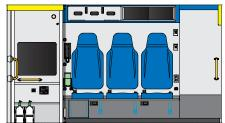
Standard



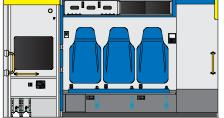
Squad bench 01



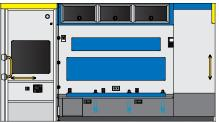
Squad bench 02



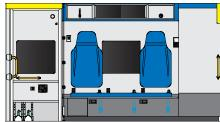
Squad bench 03



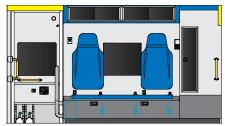
Squad bench 04



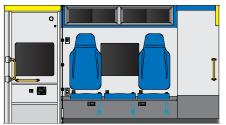
Squad bench 05



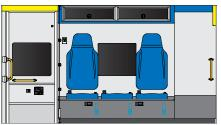
Squad bench 06



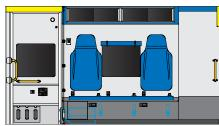
Squad bench 07



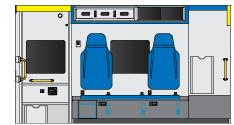
Squad bench 08



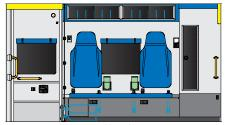
Squad bench 09



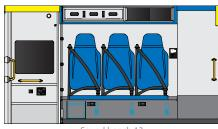
Squad bench 10



Squad bench 11



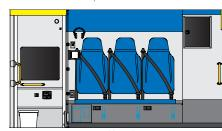
Squad bench 12



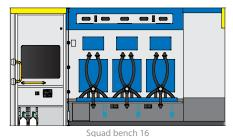
Squad bench 13

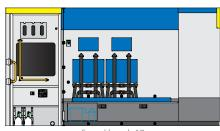


Squad bench 14

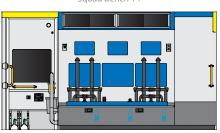


Squad bench 15

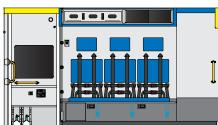




Squad bench 17



Squad bench 18



Squad bench 19

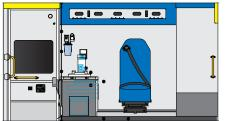


DEMAND DEMERS.

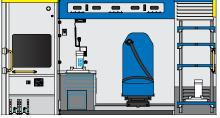
CUSTOM CONFIGURATION

CURBSIDE

MX164 • MX170 • MXP170



Mobility 01



Mobility 02



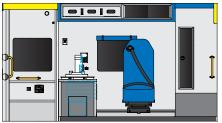
Mobility 03



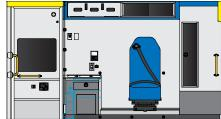
Mobility 04



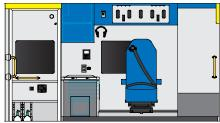
Mobility 05



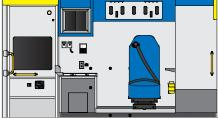
Mobility 06



Mobility 07



Mobility 08



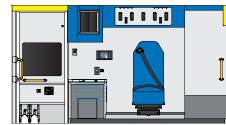
Mobility 09



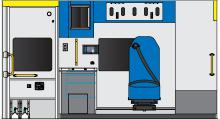
Mobility 10



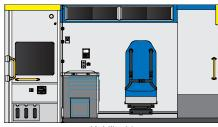
Mobility 11



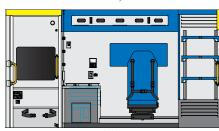
Mobility 12



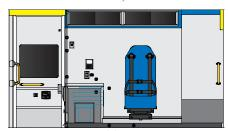
Mobility 13



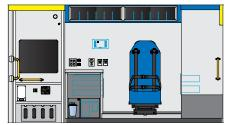
Mobility 14



Mobility 15



Mobility 16



Mobility 17



Dual captain seats 01



Dual captain seats 02



Dual captain seats 03

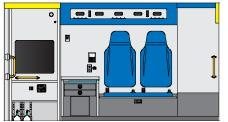




CUSTOM CONFIGURATION

CURBSIDE

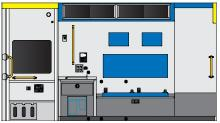
MX164 • MX170 • MXP170



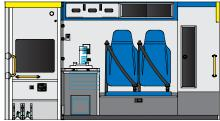
Squad bench with cabinet 01



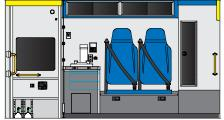
Squad bench with cabinet 02



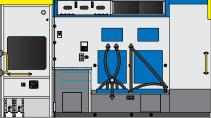
Squad bench with cabinet 03



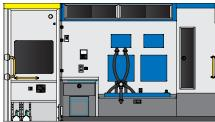
Squad bench with cabinet 04



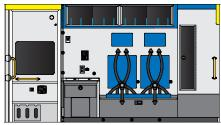
Squad bench with cabinet 05



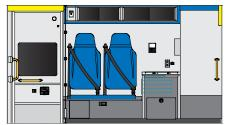
Squad bench with cabinet 06



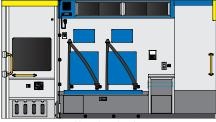
Squad bench with cabinet 07



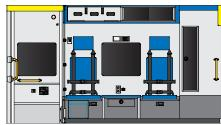
Squad bench with cabinet 08



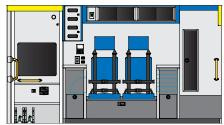
Squad bench with cabinet 09



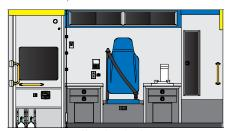
Squad bench with cabinet 10



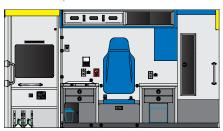
Squad bench with cabinet 11



Squad bench with cabinet 12



Squad bench with cabinet 13

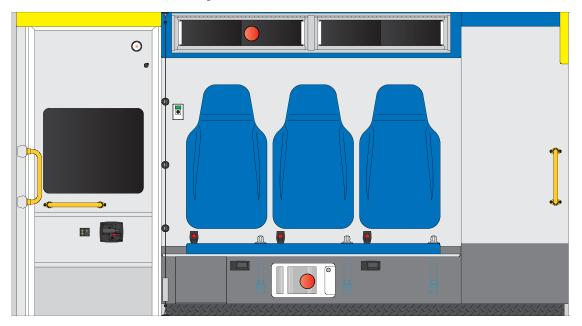


Squad bench with cabinet 14



Squad bench with cabinet 15

Squad Bench 01





Descriptions

NS-INT-CS-0081

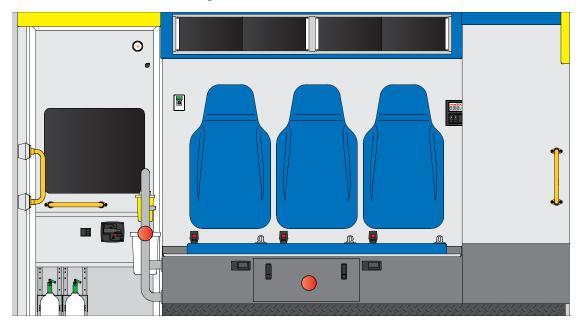
• Two storage cabinets with restocking feature and sliding windows at top of curbside wall

NS-HVAC-0082

• Auxiliary 120 Vac heater



Squad Bench 02





Descriptions

NS-INT-CS-0083

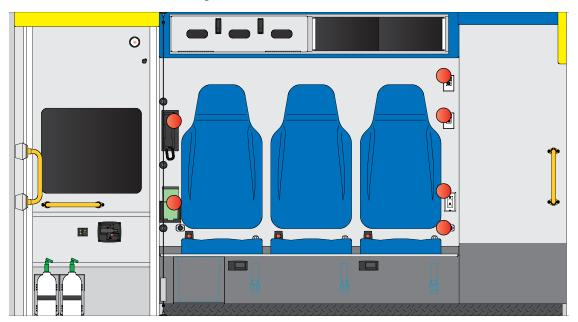
• Storage drawer integrated in squad bench Reduce space storage inside the squad bench

NS-INT-CS-0084

• Removable A-bar with waste & sharps containers monted at the front end of the squad bench



Squad Bench 03





Descriptions

NS-ELEC-0003 • Additional 120 Vac outlet
NS-ACC-0018 • Foldable cup holder

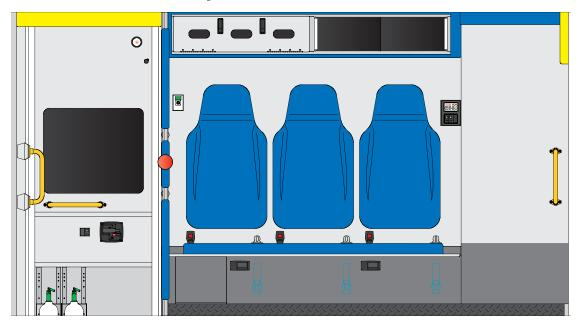
NS-ELEC-0054 • Additional 12 Vdc outlet

NS-0XY-0071 • Additional oxygen outlet

NS-ELEC-0077 • Two-way intercom, telephone style

NS-OXY-0142 • Medical air outlet

Squad Bench 04





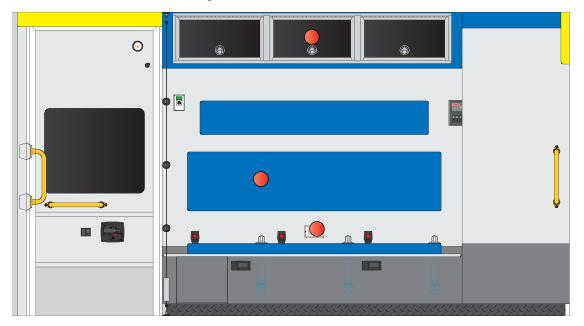
Descriptions

NS-INT-CS-0085

• Fixed pole with cushions from floor to ceiling in place of safety net



Squad Bench 05





Descriptions

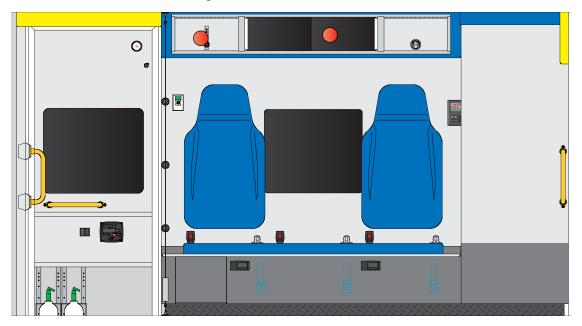
NS-INT-CS-0086 • Three storage cabinets with flip-up door located at top of curbside wall. Increase the height of the cabinets Not KKK

NS-INT-CS-0087 • Full lenght backrest cushions and headrest cushions

Delete ergonomic backrests

NS-ELEC-0003 • Additional 120 Vac outlet

Squad Bench 06





Descriptions

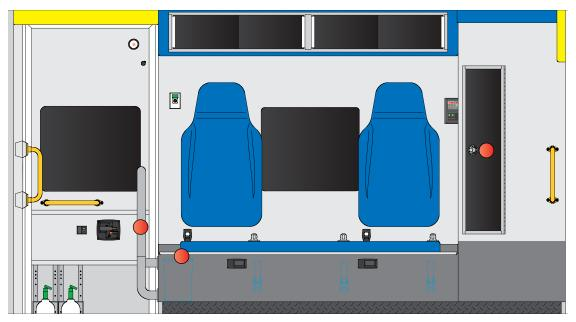
NS-INT-CS-0088

- Two cabinets with flip-up aluminium door and one cabinet with slinding windows located at top of curbside wall.
- NS-ACC-0089
- Kaba Simplex 9600

Replace standard Southco latch



Squad Bench 07





Descriptions

NS-INT-CS-0090

• Removable A-bar monted at the front end of the squad bench

NS-INT-CS-0091

• Waste container with top access sliding door Replace standard flip-down waste container

NS-INT-CS-0092

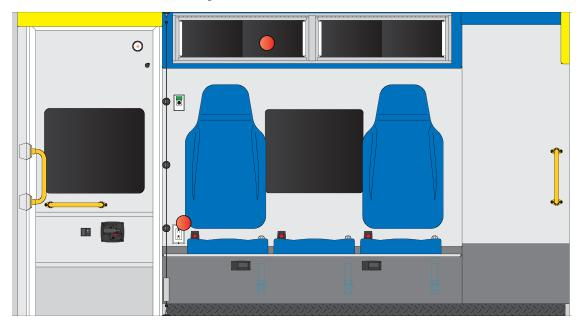
• In/Out access door for C3 compartment

Note: The access door is not available with some C3 configurations.





Squad Bench 08





Descriptions

NS-INT-CS-0093

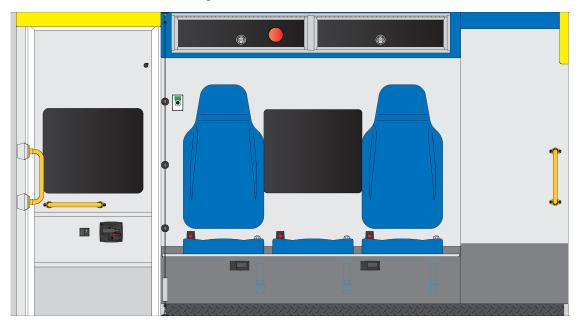
• Two storage cabinets with flip-up and sliding windows located at top of curbside wall. Increase height of the cabinets Not KKK

NS-ELEC-0003

• Additional 120 Vac outlet



Squad Bench 09





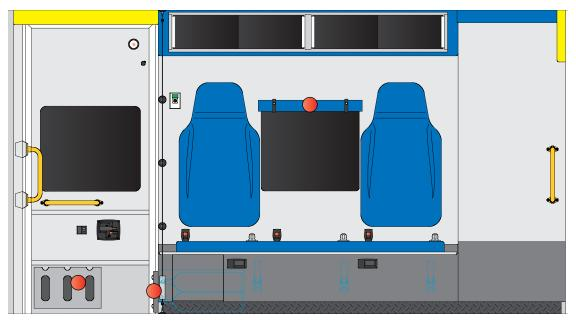
Descriptions

NS-INT-CS-0094

• Two storage cabinets with restocking flip-up door only



Squad Bench 10





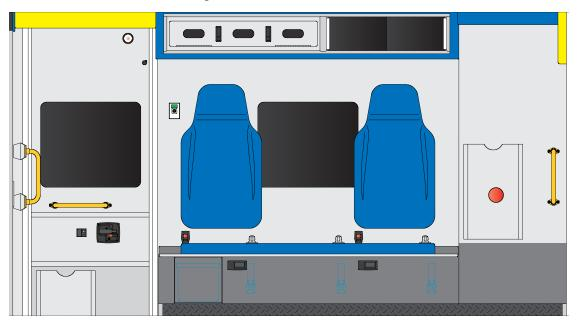
Descriptions

NS-INT-CS-0095 • Recessed two oxygen cylinders inside squad bench, mount horizontal Available for oxygen cylinder size "D" only

NS-ACC-0096 • Vinyl cover over window with velcro strap and snaps

NS-ACC-0097 • Three gloves box holders, surface mount

Squad Bench 11





Descriptions

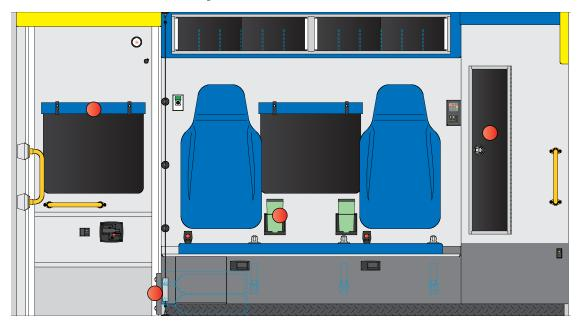
NS-ACC-0098

• Document holder, surface mount





Squad Bench 12





Descriptions

NS-INT-CS-0095 • Recessed two oxygen cylinders inside squad bench, mount horizontal Available for oxygen cylinder size "D" only

NS-INT-CS-0092 • In/Out access door for C3 compartment

Note: The access door is not available with some C3 configurations.

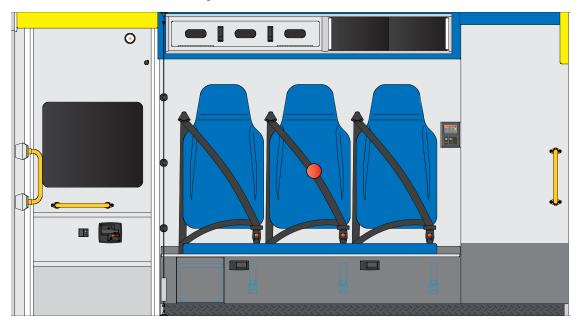
NS-ACC-0096 • Vinyl cover over window with velcro strap and snaps

NS-ACC-0018 • Foldable cup holder





Squad Bench 13





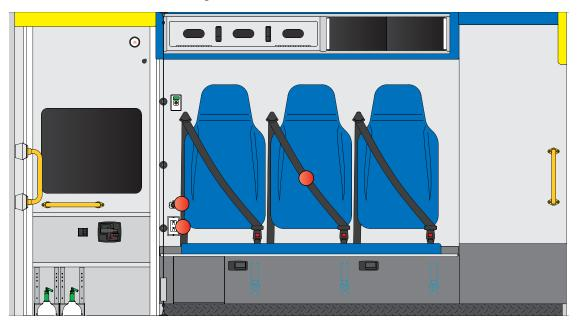
Descriptions

NS-INT-CS-0099

• Squad bench with 3-points safety belt



Squad Bench 14





Descriptions

NS-INT-CS-0099

• Squad bench with 3-points safety belt

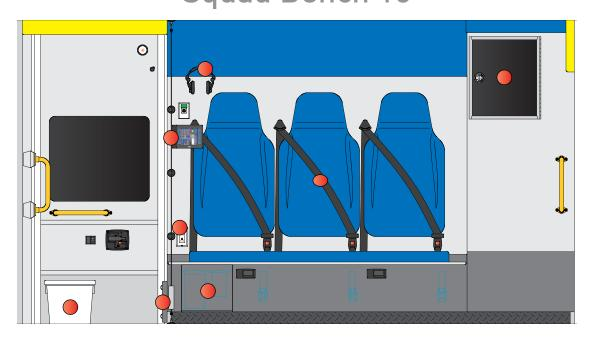
NS-ELEC-0003

• Additional 120 Vac outlet

NS-ELEC-0054

• Additional 12 Vdc outlet

CUSTOM CONFIGURATION CURBSIDE Squad Bench 15





Descriptions

NS-INT-CS-0099 • Squad bench with 3-points safety belt
 NS-INT-CS-0095 • Recessed two oxygen cylinders inside squad bench, mount horizontal Available for oxygen cylinder size "D" only
 NS-INT-CS-0100 • Additional storage cabinet with vertical hinged door inside C3 compartment

Reduce storage space inside C3 compartment

• Waste and sharps inside flip-down container with hand free opening device

NS-ELEC-0102 • Touchscreen monitor screen with swivel bracket

NS-ELEC-0028 • Fire communication headset

NS-ELEC-0003 • Additional 120 Vac outlet

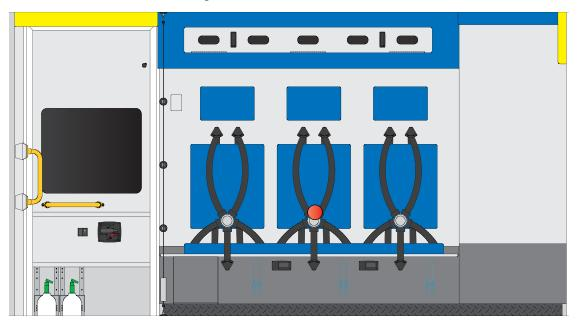
NS-ACC-0020 • Waste with support bracket, surface mount

DEMAND DEMERS.

NS-INT-CS-0101



Squad Bench 16





Descriptions

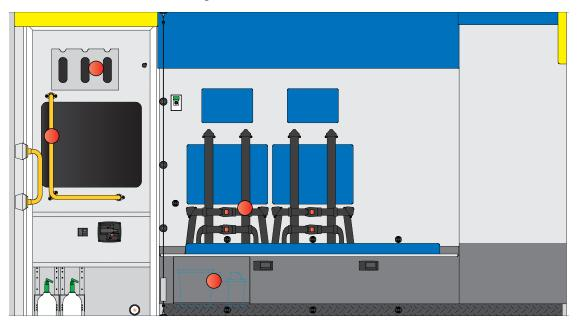
NS-INT-CS-0103

• Squad bench with 5-points safety belt

Not available with ergonomic backrests



Squad Bench 17





Descriptions

NS-INT-CS-0104 • Squad bench with 6-points safety belt

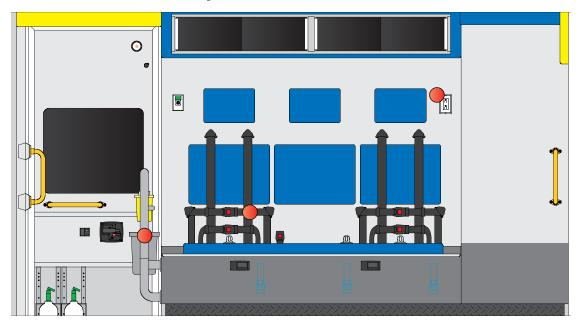
Not available with ergonomic backrests

NS-ACC-0105 • Reverse "L" handle

NS-INT-CS-0106 • XL waste and sharps inside flip-down container with hand free opening device

NS-ACC-0097 • Three gloves box holders, surface mount

Squad Bench 18





Descriptions

NS-INT-CS-0104

• Squad bench with 6-points safety belt

Not available with ergonomic backrests

NS-INT-CS-0084

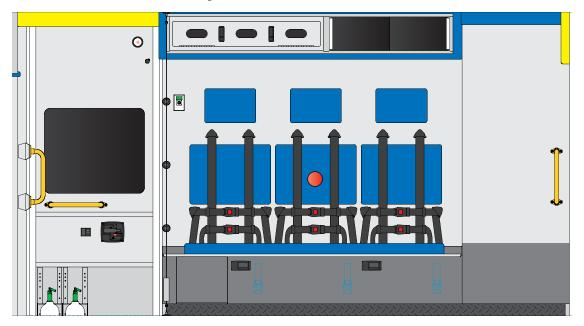
• Removable A-bar with waste & sharps containers monted at the front end of the squad bench

NS-ELEC-0003

• Additional 120 Vac outlet



Squad Bench 19





Descriptions

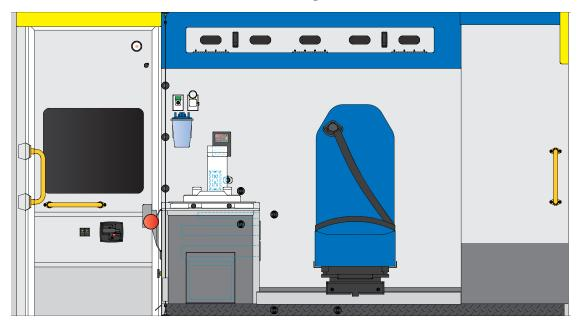
NS-INT-CS-0104

• Squad bench with 6-points safety belt

Not available with ergonomic backrests



Mobility 01





Descriptions

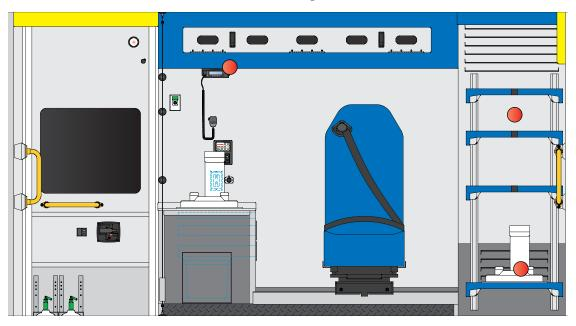
NS-INT-CS-0107

• Foldable bracket and removable shelf to secure secondary patient on backboard EVS thermoformed flip down seat





Mobility 02





Descriptions

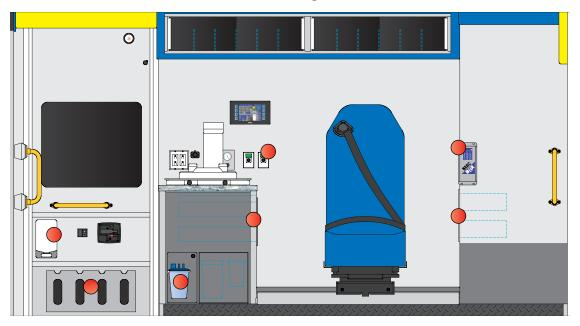
NS-INT-CS-0108 • Adjustable shelves mounted backboard wall

C3 compartment is 4" deep, for backboard only

NS-ACC-0109 • Lifepack 15 holder mounted on shelf

NS-ELEC-0110 • Universal support for communication radio

Mobility 03





Descriptions

• Auxiliary suction device with canister inside cabinet and control/manometer on wall

No available with oxygen cylinder stored inside cabinet

Increase the height of the cabinet

NS-INT-CS-0112 • Increase height of the storage drawers
Increase the height of the cabinet

NS-INT-CS-0113 • Additional storage drawer inside C3 compartment

Reduce storage space inside C3 compartment

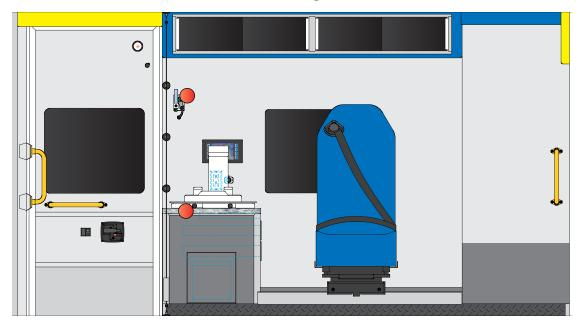
NS-ACC-0114
 NS-ACC-0115
 NS-ACC-0116
 NS-ACC-0116
 Narc Box compartment
 Hand sanitizer distributor
 Four gloves box holders, surface mount

NS-0XY-0071 • Additional oxygen outlet

DEMAND DEMERS.



Mobility 04





Descriptions

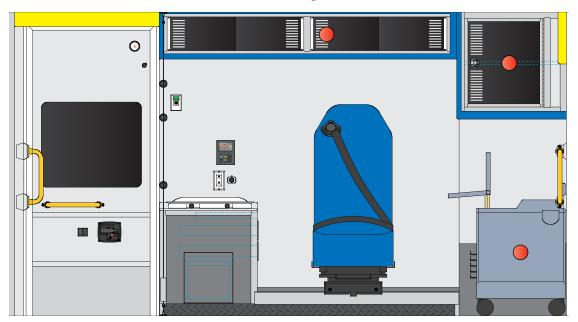
NS-0XY-0117

• Oxygen outlet with ceiling flowmeter

NS-ACC-0118

• Demers Premium countertop (solid surface) of curbside cabinet

Mobility 05





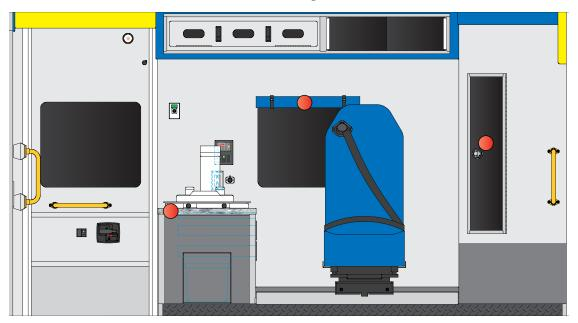
Descriptions

NS-INT-CS-0119 • Balloon pump location with anchors and straps
C3 compartment is 4" deep, for backboard only

NS-INT-CS-0120 • Additional cabinet with vertical hinged door and adjustable shelf C3 compartment is 4" deep, for backboard only

NS-ACC-0121 • Cut slots on windows and doors

Mobility 06





Descriptions

NS-INT-CS-0092

• In/Out access door for C3 compartment

NS-ACC-0096

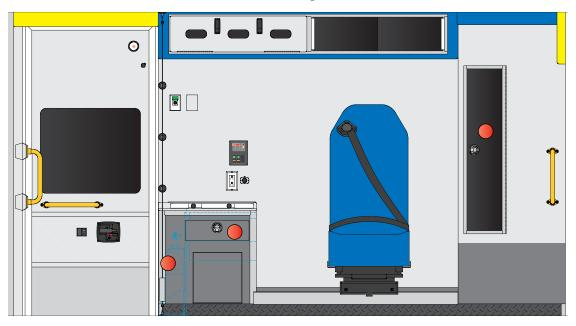
• Vinyl cover over window with velcro strap and snaps

NS-ACC-0118

• Demers Premium countertop (solid surface) of curbside cabinet



Mobility 07





Descriptions

NS-INT-CS-0122 • Recessed two oxygen cylinders inside cabinet, vertical mount

Available for oxygen cylinder size "D" only Not available with secondary patient

NS-INT-CS-0123 • Relocation of storage drawer, toward stretcher

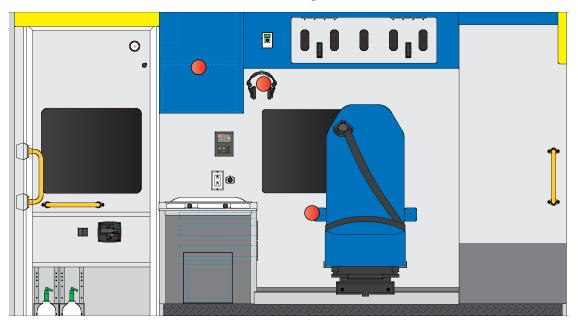
Interior dimensions may change

NS-INT-CS-0092 • In/Out access door for C3 compartment

Note: The access door is not available with some C3 configurations.



Mobility 08





Descriptions

NS-INT-CS-0124

• Additional storage cabinet above curbside cabinet with shelf, facing mobility seat

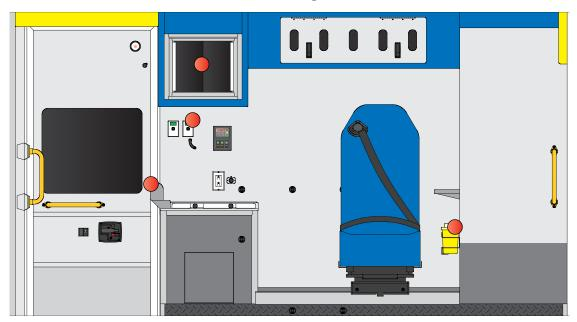
NS-ACC-0125

• Armrests on mobility seat

NS-ELEC-0028

• Fire communication headset

Mobility 09





Descriptions

NS-INT-CS-0126 • Fixed

• Fixed bracket and fixed shelf to secure secondary patient on backboard EVS thermoformed flip down seat

NS-INT-CS-0127

• Additional storage cabinet above curbside cabinet with shelf, facing stretcher

NS-ACC-0029

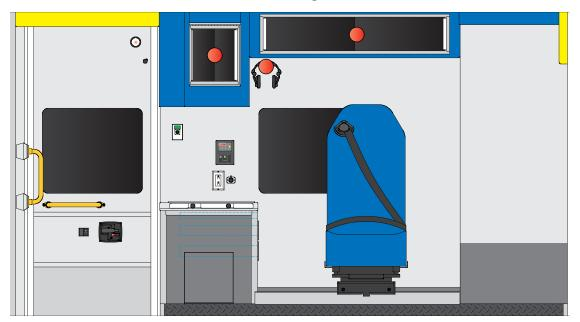
• Additional sharps container with bracket

NS-0XY-0071

• Additional oxygen outlet



Mobility 10





Descriptions

NS-INT-CS-0128 • Angle sto

• Angle storage cabinet above curbside cabinet with shelf

NS-INT-CS-0130

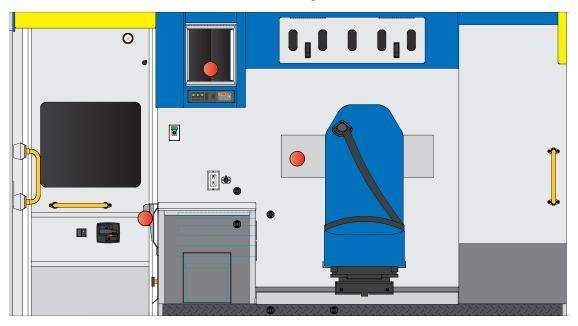
 Additional storage cabinet with sliding windows located at top of curbside wall Only available with NS-INT-CS-0128 or NS-INT-CS-0129

NS-ELEC-0028

• Fire communication headset



Mobility 11





Descriptions

NS-INT-CS-0129

• Angle storage cabinet above curbside cabinet with shelf and console

NS-INT-CS-0131

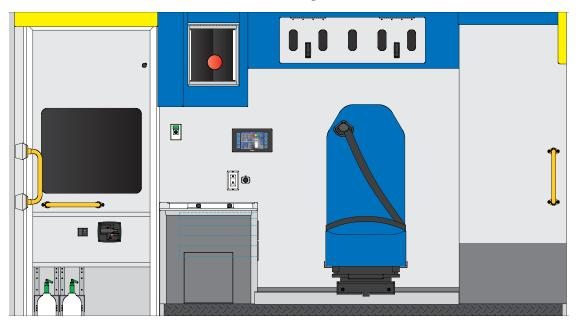
• Stainless steel protective plate behind mobility seat

NS-INT-CS-0107

• Foldable bracket and removable shelf to secure secondary patient on backboard EVS thermoformed flip down seat



Mobility 12





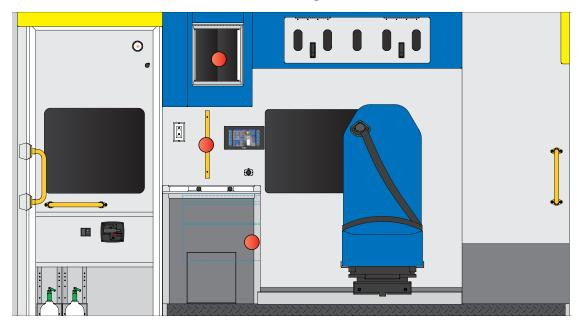
Descriptions

NS-INT-CS-0128

• Angle storage cabinet above curbside cabinet with shelf



Mobility 13





Descriptions

NS-INT-CS-0128 • Angle storage cabinet above curbside cabinet with shelf

NS-INT-CS-0112 • Increase height of the storage drawers

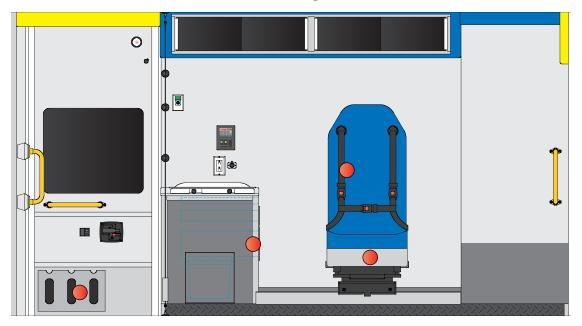
Increase the height of the cabinet

NS-ACC-0005 • Additional I.V. pole





Mobility 14





Descriptions

NS-INT-CS-0132 • Mobility seat with 4-points safety belt (no more available)

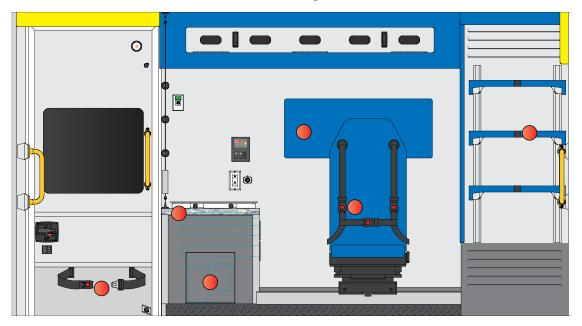
NS-INT-CS-0112 • Increase height of the storage drawers

Increase the height of the cabinet

NS-ACC-0067 • Front stainless steel protector on captain chair

NS-ACC-0097 • Three gloves box holders, surface mount

Mobility 15





Descriptions

NS-INT-CS-0133 • Stair chair holder on interior panel of C2 door Relocation of the door handle and grab bar

Mobility seat with 4-points safety belt and flip-up seat (no more available)

• Protective cushion behind mobility seat

• Adjustable shelves mounted backboard wall C3 compartment is 4" deep, for backboard only

• Waste and sharps inside flip-down container with hand free opening device

• Demers Premium countertop (solid surface) of curbside cabinet



NS-INT-CS-0134

NS-INT-CS-0135

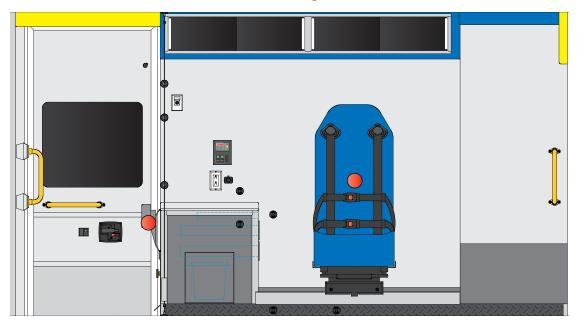
NS-INT-CS-0108

NS-INT-CS-0101

NS-ACC-0118



Mobility 16





Descriptions

NS-INT-CS-0136

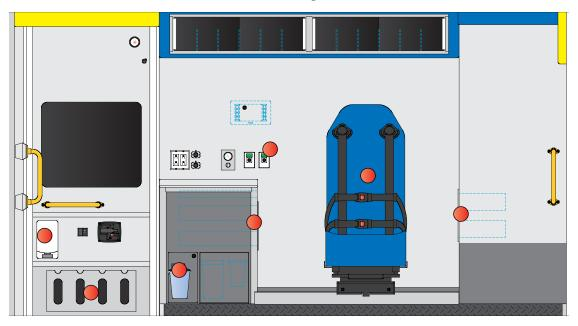
• Mobility seat with 6-points safety belt

NS-INT-CS-0107

• Foldable bracket and removable shelf to secure secondary patient on backboard EVS thermoformed flip down seat



Mobility 17





Descriptions

NS-INT-CS-0136
 Mobility seat with 6-points safety belt
 NS-INT-CS-0111
 Auxiliary suction device with canister inside cabinet and control/manometer on wall No available with oxygen cylinder stored inside cabinet Increase the height of the cabinet

NS-INT-CS-0112 • Increase height of the storage drawers
Increase the height of the cabinet

NS-INT-CS-0113 • Additional storage drawer inside C3 compartment Reduce storage space inside C3 compartment

NS-ACC-0115 • Hand sanitizer distributor

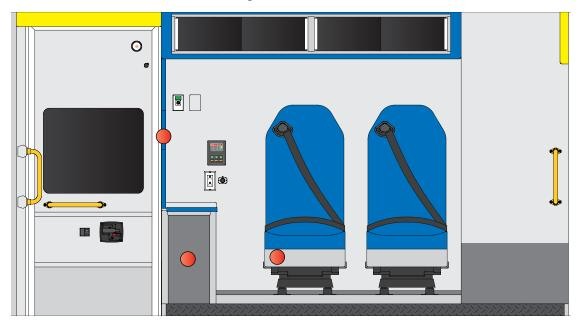
NS-ACC-0116 • Four gloves box holders, surface mount

NS-0XY-0071 • Additional oxygen outlet

DEMAND DEMERS.



Dual Captain Seats 01





Descriptions

NS-INT-CS-0137

• Narrow curbside cabinet with recessed two oxygen cylinders inside cabinet, vertical mount

Available for oxygen cylinder size "D" only Not available with secondary patient Not enough space for cardiac monitor

NS-INT-CS-0138

• Fixed wall with cushions in place of safety net

NS-INT-CS-0139

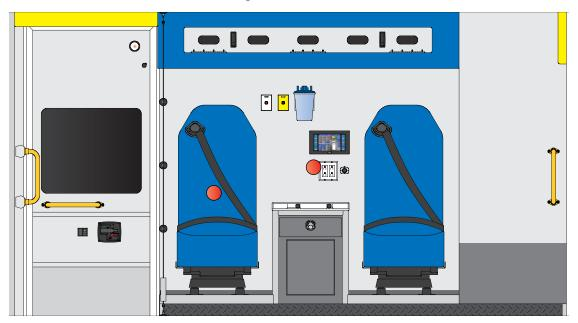
• Two captain chairs with swivel base, side by side (no mobility device)

NS-ACC-0067

• Front stainless steel protector on captain chair



Dual Captain Seats 02



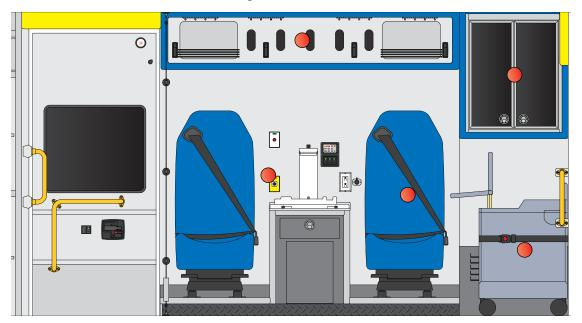


Descriptions

NS-INT-CS-0140 • Two captain chairs with swivel base, separated by a cabinet Mobility device is not available with this configuration

NS-ELEC-0003 • Additional 120 Vac outlet

Dual Captain Seats 03





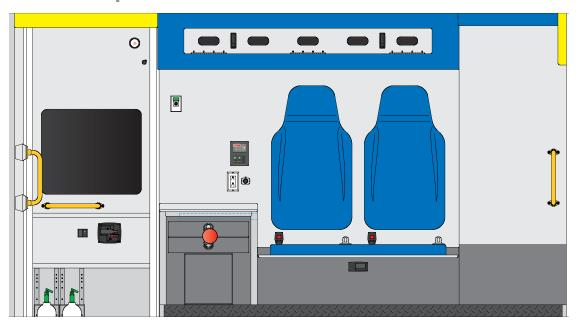
Descriptions

Medical air outlet



NS-0XY-0142

Squad bench with cabinet 01





Descriptions

NS-INT-CS-0143

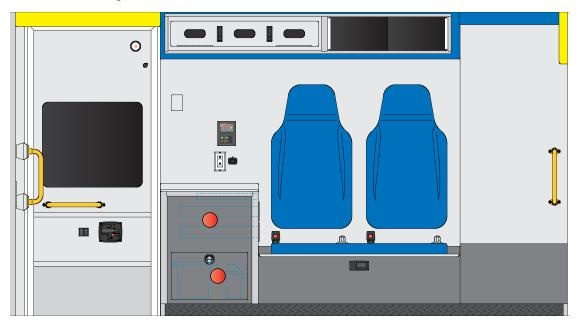
• Front curbside cabinet with squad bench. Two drawers facing stretcher. Pull-out tray facing seat.

Drawer facing stretcher, interior dimensions are reduced





Squad bench with cabinet 02





Descriptions

NS-INT-CS-0144

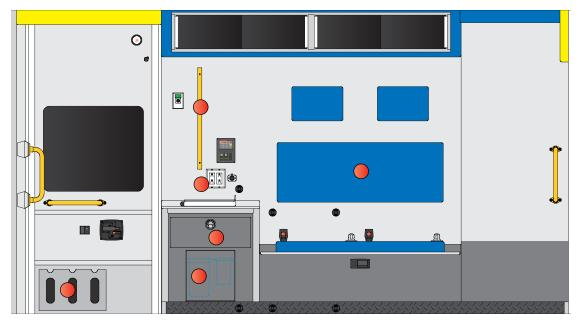
• Front curbside cabinet with squad bench. Two drawers facing seat. Pull-out tray facing seat. Increase the height of the cabinet

NS-INT-CS-0106

• XL waste and sharps inside flip-down container with hand free opening device



Squad bench with cabinet 03





Descriptions

NS-INT-CS-0145
 Front curbside cabinet with squad bench. One drawer facing stretcher. No pull-out tray.
 NS-INT-CS-0146
 Full lenght backrest cushions and individual headrest cushions

Full length backrest cushions and individual headrest cushions
 Delete ergonomic backrests

NS-INT-CS-0101 • Waste and sharps inside flip-down container with hand free opening device

NS-ELEC-0003 • Additional 120 Vac outlet

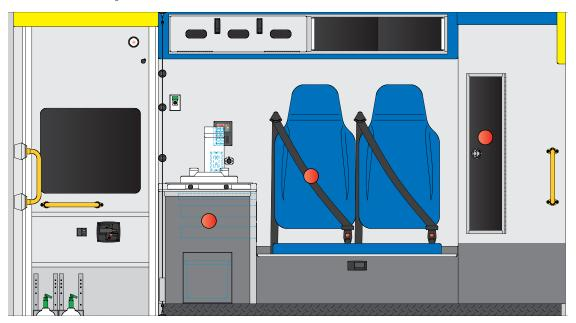
NS-ACC-0097 • Three gloves box holders, surface mount

NS-ACC-0005 • Additional I.V. pole





Squad bench with cabinet 04





Descriptions

NS-INT-CS-0144

• Front curbside cabinet with squad bench. Two drawers facing seat. Pull-out tray facing seat. Increase the height of the cabinet

NS-INT-CS-0099

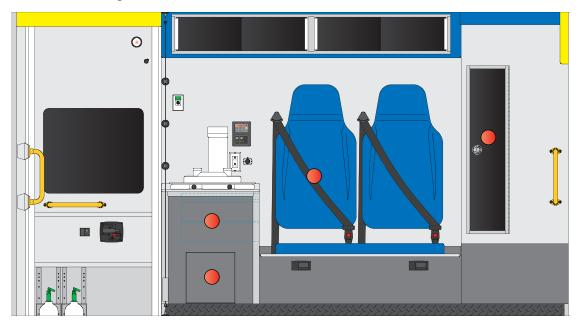
• Squad bench with 3-points safety belt

NS-INT-CS-0092

• In/Out access door for C3 compartment

Note: The access door is not available with some C3 configurations.

Squad bench with cabinet 05





Descriptions

• Front curbside cabinet with squad bench. Two drawers facing seat. Pull-out tray facing seat. Increase the height of the cabinet

NS-INT-CS-0099 • Squad bench with 3-points safety belt

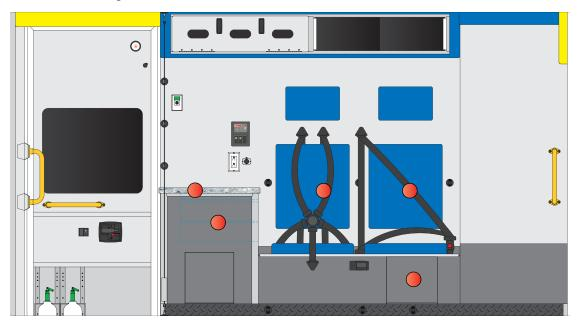
NS-INT-CS-0092 • In/Out access door for C3 compartment

Note: The access door is not available with some C3 configurations.

NS-INT-CS-0101 • Waste and sharps inside flip-down container with hand free opening device



Squad bench with cabinet 06





Descriptions

NS-INT-CS-0144 • Front cu

• Front curbside cabinet with squad bench. Two drawers facing seat. Pull-out tray facing seat. Increase the height of the cabinet

NS-INT-CS-0099

• Squad bench with 3-points safety belt

NS-INT-CS-0103

• Squad bench with 5-points safety belt

Not available with ergonomic backrests

NS-INT-CS-0147

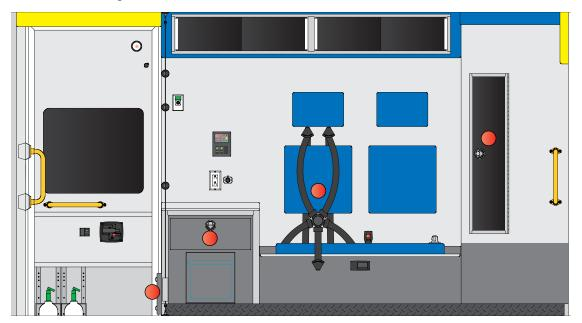
• Additional waste container inside flip-down container with hand free opening device

NS-ACC-0118

• Demers Premium countertop (solid surface) of curbside cabinet



Squad bench with cabinet 07





Descriptions

NS-INT-CS-0145 • Front cur

• Front curbside cabinet with squad bench. One drawer facing stretcher. No pull-out tray.

NS-INT-CS-0095

 Recessed two oxygen cylinders inside squad bench, mount horizontal Available for oxygen cylinder size "D" only

NS-INT-CS-0103

• Squad bench with 5-points safety belt

Not available with ergonomic backrests

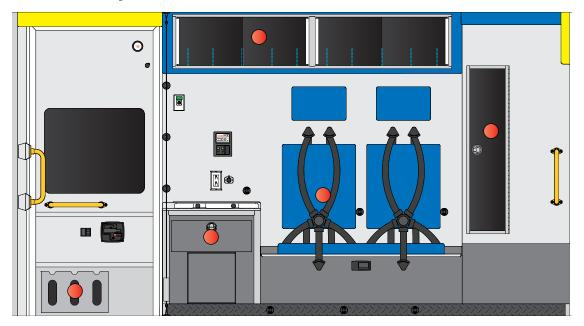
NS-INT-CS-0092

• In/Out access door for C3 compartment

Note: The access door is not available with some C3 configurations.



Squad bench with cabinet 08





Descriptions

NS-INT-CS-0145 • Front curbside cabinet with squad bench. One drawer facing stretcher. No pull-out tray.

NS-INT-CS-0103 • Squad bench with 5-points safety belt

Not available with ergonomic backrests

• Two storage cabinets with sliding windows located at top of curbside wall. Increase height of the cabinets Not KKK

In/Out access door for C3 compartment

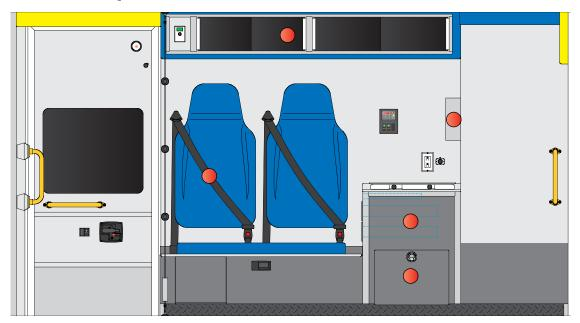
Note: The access door is not available with some C3 configurations.

NS-ACC-0097 • Three gloves box holders, surface mount



NS-INT-CS-0148

Squad bench with cabinet 09





Descriptions

NS-INT-CS-0149

• Rear curbside cabinet with squad bench. Two drawers facing seat. Pull-out tray facing seat. Increase the height of the cabinet

NS-INT-CS-0150

• Storage drawer in place of flip-down waste container

NS-INT-CS-0151

• Two storage cabinets with sliding windows and oxygen outlet located at top of curbside wall.

NS-INT-CS-0099

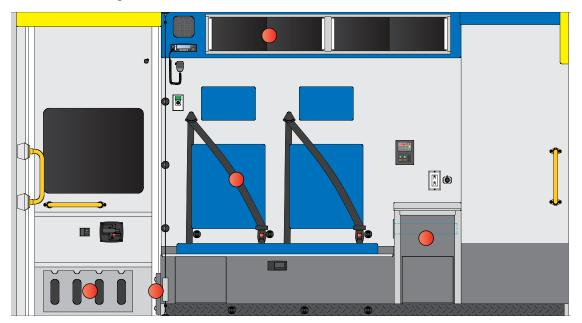
• Squad bench with 3-points safety belt

NS-ACC-0097

• Three gloves box holders, surface mount



Squad bench with cabinet 10





Descriptions

NS-INT-CS-0152 • Rear narrow cabinet with squad bench. One drawer facing seat. No pull-out tray. Increase the height of the cabinet

• Two storage cabinets with sliding windows and communication radio located at top of curbside wall.

• Recessed two oxygen cylinders inside squad bench, mount horizontal Available for oxygen cylinder size "D" only

Squad bench with 3-points safety belt

NS-ACC-0116 • Four gloves box holders, surface mount

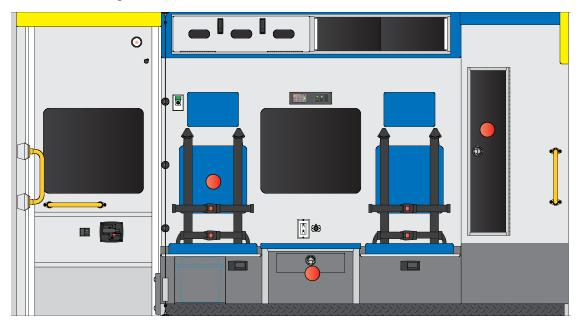


NS-INT-CS-0153

NS-INT-CS-0095



Squad bench with cabinet 11





Descriptions

NS-INT-CS-0154 • Middle cabinet with squad bench, low level. One drawer facing stretcher. No pull-out tray.

Decrease the height of the cabinet

NS-INT-CS-0104 • Squad bench with 6-points safety belt

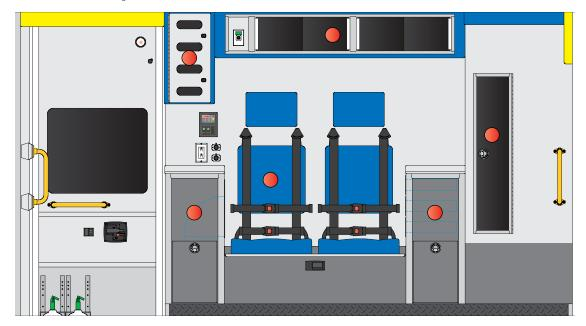
Not available with ergonomic backrests

NS-INT-CS-0092 • In/Out access door for C3 compartment

Note: The access door is not available with some C3 configurations.



Squad bench with cabinet 12





Descriptions

NS-INT-CS-0155 • Front narrow cabinet with squad bench. One drawer facing stretcher. Flip-down waste container facing seat.

Increase the height of the cabinet

NS-INT-CS-0156 • Rear narrow cabinet for squad bench. One drawer facing stretcher. Three drawers facing seat.

Increase the height of the cabinet

Only available with NS-INT-SS-0155

• Four glove holders located at top of curbside wall, next to access door.

NS-INT-CS-0158 • Two storage cabinets with sliding windows and oxygen outlet located at top of curbside wall.

Only available with NS-INT-CS-0157

NS-INT-CS-0104 • Squad bench with 6-points safety belt

Not available with ergonomic backrests

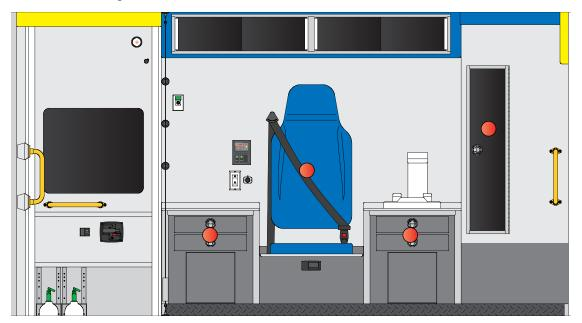
NS-INT-CS-0092 • In/Out access door for C3 compartment

Note: The access door is not available with some C3 configurations.

DEMAND DEMERS.



Squad bench with cabinet 13





Descriptions

• Rear curbside cabinet for squad bench. Two drawers facing stretcher. Pull-out tray facing seat.

Drawer facing stretcher, interior dimensions are reduced

Only available with NS-INT-SS-0143

• Front curbside cabinet with squad bench. Two drawers facing stretcher. Pull-out tray facing seat.

Drawer facing stretcher, interior dimensions are reduced

• In/Out access door for C3 compartment

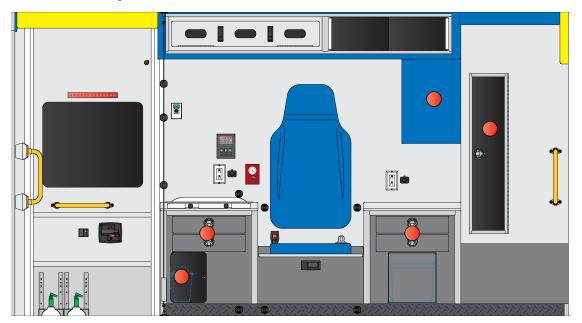
Note: The access door is not available with some C3 configurations.

NS-INT-CS-0099 • Squad bench with 3-points safety belt



NS-INT-CS-0143

Squad bench with cabinet 14





Descriptions

NS-INT-CS-0159 • Rear curbside cabinet for squad bench. Two drawers facing stretcher. Pull-out tray facing seat.

Drawer facing stretcher, interior dimensions are reduced

Only available with NS-INT-SS-0143

Front curbside cabinet with squad bench. Two drawers facing stretcher. Pull-out tray facing seat.
 Drawer facing stretcher, interior dimensions are reduced

Auxiliary suction device with canister inside cabinet and control/manometer on wall
 No available with oxygen cylinder stored inside cabinet
 Increase the height of the cabinet

NS-INT-CS-0092 • In/Out access door for C3 compartment

Note: The access door is not available with some C3 configurations.

• Additional storage compartment on backboard compartment wall, facing mobility seat.

Only available with rear curbside cabinet

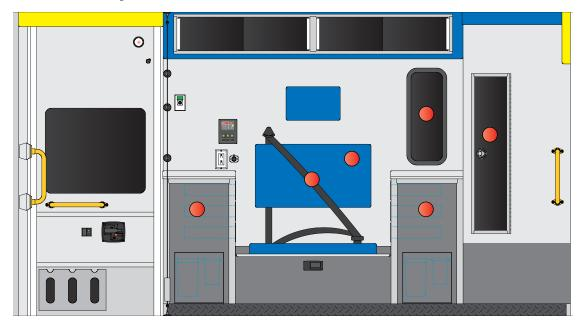
DEMAND DEMERS.

NS-INT-CS-0160

NS-INT-CS-0143



Squad bench with cabinet 15





Descriptions

NS-INT-CS-0161 • Front narrow cabinet with squad bench. Three drawers facing seat. Flip-down waste/sharp container facing stretcher.

Increase the height of the cabinet

Rear narrow cabinet for squad bench. Three drawers facing seat. Flip-down waste/sharp container facing stretcher.
 Increase the height of the cabinet
 Only available with NS-INT-SS-0161

• XL cushions for squad bench seat

Delete ergonomic backrest

NS-INT-CS-0164 • Additional narrow window, above curbside cabinet

NS-INT-CS-0092 • In/Out access door for C3 compartment

Note: The access door is not available with some C3 configurations.

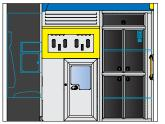
NS-INT-CS-0099 • Squad bench with 3-points safety belt

DEMAND DEMERS.

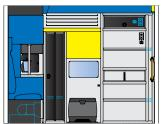
NS-INT-CS-0162



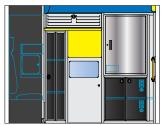
CUSTOM CONFIGURATION



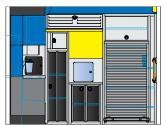
Crawl-through 01



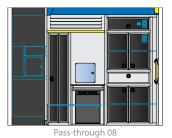
Crawl-through 06

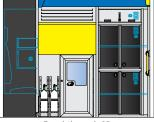


Crawl-through 11



Pass-through 03





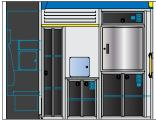
Crawl-through 02



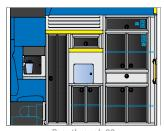
Crawl-through 07



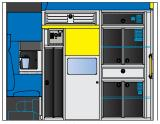
Crawl-through 12



Pass-through 04



Pass-through 09



Crawl-through 03



Crawl-through 08



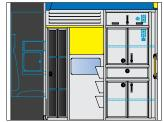
Crawl-through 13



Pass-through 05



Pass-through 10



Crawl-through 04



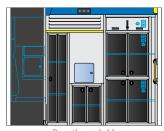
Crawl-through 09



Pass-through 01



Pass-through 06



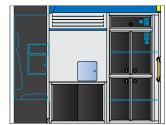
Pass-through 11



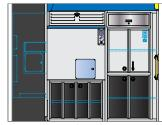
Crawl-through 05



Crawl-through 10



Pass-through 02



Pass-through 07

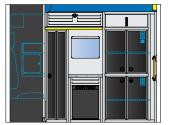


Pass-through 12



FRONT WALL

MX164 • MX170



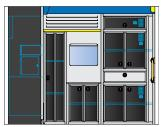
Pass-through 13



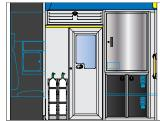
Walk-through 02



Walk-through 07



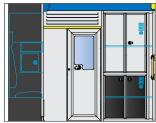
Pass-through 14



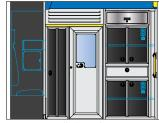
Walk-through 03



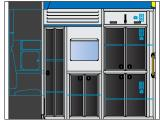
Pass-through 15



Walk-through 04



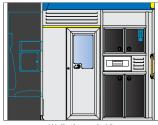
Walk-through 09



Pass-through 16



Walk-through 05



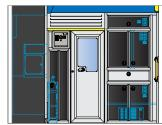
Walk-through 10



Walk-through 01



Walk-through 06



Walk-through 11

Crawl-through 01





Descriptions

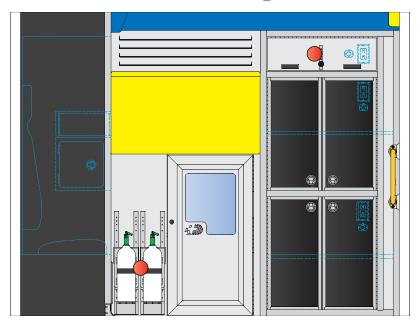
NS-INT-FW-0165

• Four gloves holders above crawl-through Not available with 45° compartment





Crawl-through 02





Descriptions

NS-0XY-0166

• Two additional vertical support for oxygen cylinder, size "D"

NS-ACC-0089

• Kaba Simplex 9600

Replace standard Southco latch

Crawl-through 03





Descriptions

NS-INT-FW-0167 • Access door with handle for communication radio compartment

NS-INT-FW-0168 • 45° storage compartment with shelves

Custom note for MX164 and MXP150, standard for MX170 and MXP170

NS-INT-FW-0169 • Knox MedVault2 narcotics locker located at top of the 45° storage compartment

Only available with 45° storage compartment

NS-ELEC-0003 • Additional 120 Vac outlet

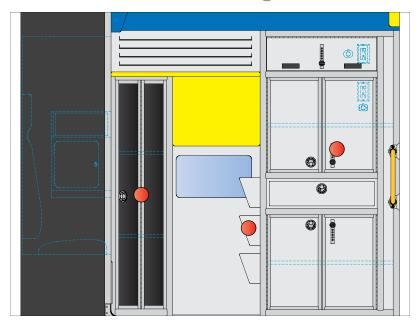
• Additional 12 Vdc outlet



NS-FI FC-0054



Crawl-through 04





Descriptions

NS-ACC-0170 • Angle document holder, surface mount

NS-ACC-0089 • Kaba Simplex 9600

Replace standard Southco latch

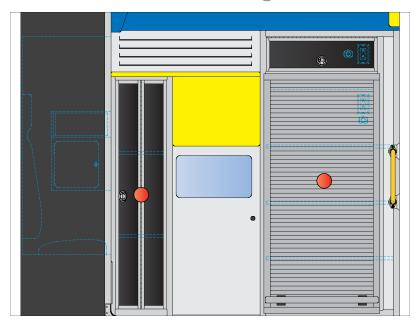
NS-INT-FW-0168 • 45° storage compartment with shelves

Custom note for MX164 and MXP150, standard for MX170 and MXP170





Crawl-through 05





Descriptions

NS-INT-FW-0171

• Roll-up door for entire ALS compartment

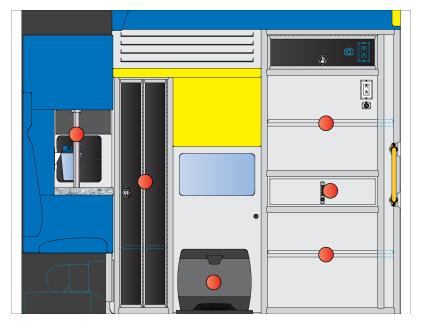
NS-INT-FW-0168

• 45° storage compartment with shelves

Custom note for MX164 and MXP150, standard for MX170 and MXP170



Crawl-through 06

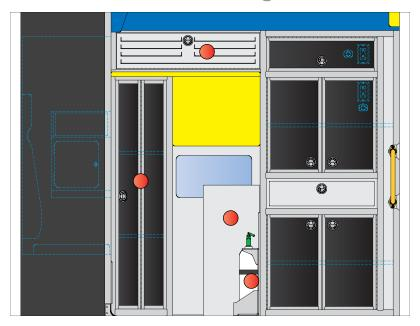




Descriptions



Crawl-through 07





Descriptions

NS-INT-FW-0167 • Access door with handle for communication radio compartment

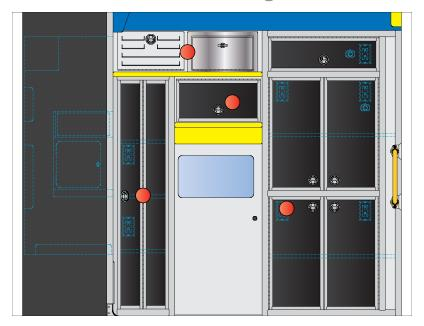
NS-INT-FW-0168 • 45° storage compartment with shelves

Custom note for MX164 and MXP150, standard for MX170 and MXP170

NS-INT-FW-0175 • Document holder tower with front cabin access only Not available with pass-through

NS-OXY-0166 • Two additional vertical support for oxygen cylinder, size "D"

Crawl-through 08





Descriptions

NS-INT-FW-0176
 OTE Refrigerated unit with access door with handle for communication radio compartment
 NS-INT-FW-0177
 Additional storage cabinet above crawl-through with flip-up door (with 45° compartment)
 Only available in MXP150 and MXP170

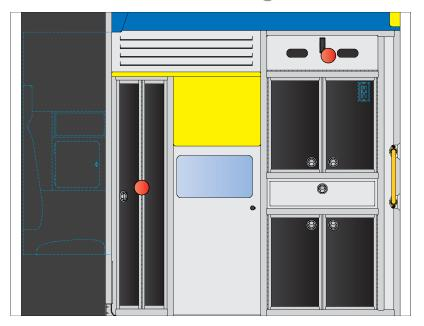
NS-INT-FW-0168 • 45° storage compartment with shelves

Custom note for MX164 and MXP150, standard for MX170 and MXP170

NS-ELEC-0003 • Additional 120 Vac outlet



Crawl-through 09





Descriptions

NS-INT-FW-0178 • Two glove box holders above ALS compartment

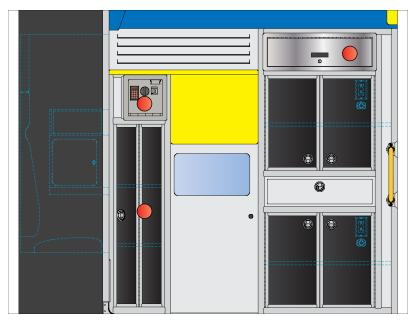
Replace lockable storage cabinet

NS-INT-FW-0168 • 45° storage compartment with shelves

Custom note for MX164 and MXP150, standard for MX170 and MXP170



Crawl-through 10





Descriptions

NS-INT-FW-0179 • Medi-Kool climate control compartment, Demers custom size Replace lockable storage cabinet

NS-INT-FW-0168 • 45° storage compartment with shelves

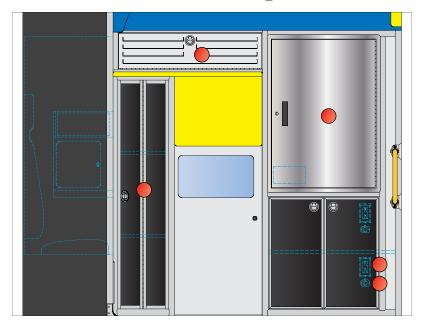
Custom note for MX164 and MXP150, standard for MX170 and MXP170

NS-INT-FW-0169 • Knox MedVault2 narcotics locker located at top of the 45° storage compartment Only available with 45° storage compartment





Crawl-through 11





Descriptions

NS-INT-FW-0180
 XL Medi-Kool climate control compartment, Demers custom size
 Replace lockable storage cabinet, upper ALS compartment and drawer
 NS-INT-FW-0168
 45° storage compartment with shelves

Custom note for MX164 and MXP150, standard for MX170 and MXP170

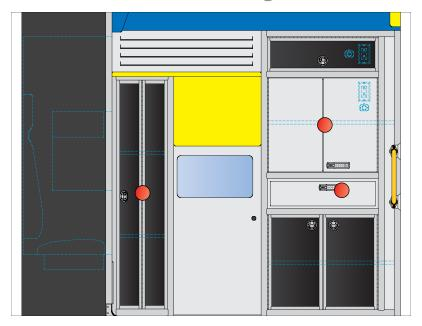
NS-INT-FW-0167 • Access door with handle for communication radio compartment

NS-ELEC-0003 • Additional 120 Vac outlet

NS-ELEC-0054 • Additional 12 Vdc outlet



Crawl-through 12





Descriptions

NS-INT-FW-0181 • ALS aluminium doors with vertical hinge

Replace standard polycarbonate doors

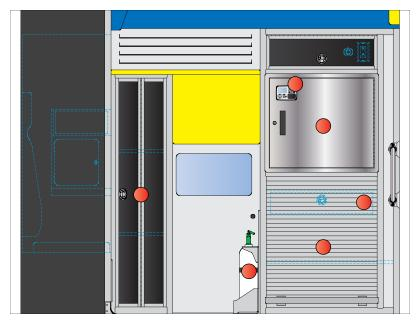
NS-INT-FW-0168 • 45° storage compartment with shelves

Custom note for MX164 and MXP150, standard for MX170 and MXP170

NS-ACC-0182 • CompX lock, model REG-M-V



Crawl-through 13



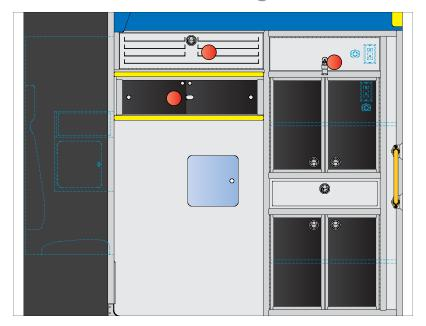


Descriptions

NS-INT-FW-0183	 Roll-up door for half ALS compartment, lower section
NS-INT-FW-0184	• Storage drawer located behind roll-up door Dimensions can be different for MX164, MX170, MXP150 and MXP170
NS-INT-FW-0185	 Medi-Kool climate control compartment, model MK 747 SS Replace upper ALS compartment
NS-INT-FW-0168	• 45° storage compartment with shelves Custom note for MX164 and MXP150, standard for MX170 and MXP170
NS-0XY-0166	 Two additional vertical support for oxygen cylinder, size "D"
NS-ACC-0186	CompX lock, 300 series Replace standard Southco latch



Pass-through 01





Descriptions

NS-INT-FW-0187

• Additional storage cabinet above pass-through with sliding windows (no 45° compartment)

NS-INT-FW-0167

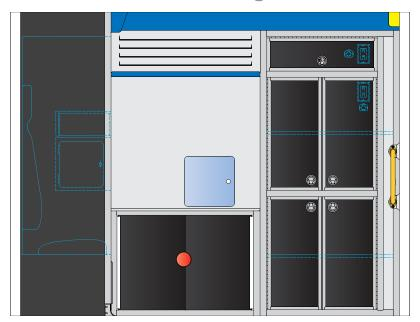
• Access door with handle for communication radio compartment

NS-ACC-0188

• Regular padlock with hinge



Pass-through 02



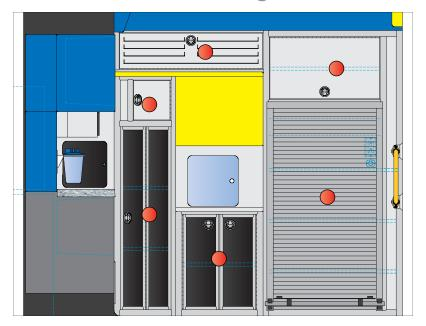


Descriptions

NS-INT-FW-0189

• Storage cabinet with countertop, shelf and two sliding windows, located below pass-through (no 45° compartment)

Pass-through 03





Descriptions

NS-INT-FW-0190 • Lockable compartment with vertical hinge door, located at top of the 45° storage compartment
Ready to be replaced by Knox MedVault2 narcotics locker
Only available with 45° storage compartment

NS-INT-FW-0191 • Storage cabinet with countertop, shelf and two hinge doors, located below pass-through (with 45° compartment)

NS-INT-FW-0192 • Fully insulated Demers-made heated cabinet with shelf

NS-INT-FW-0193 • Roll-up door for ¾ ALS compartment

Access door with handle for communication radio compartment

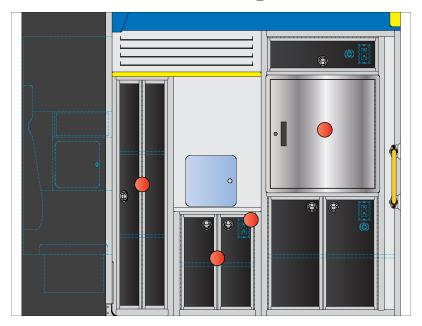
NS-INT-FW-0168 • 45° storage compartment with shelves

Custom note for MX164 and MXP150, standard for MX170 and MXP170



NS-INT-FW-0167

Pass-through 04





Descriptions

NS-INT-FW-0168 • 45° storage compartment with shelves

Custom note for MX164 and MXP150, standard for MX170 and MXP170

NS-INT-FW-0185 • Medi-Kool climate control compartment, model MK 747 SS

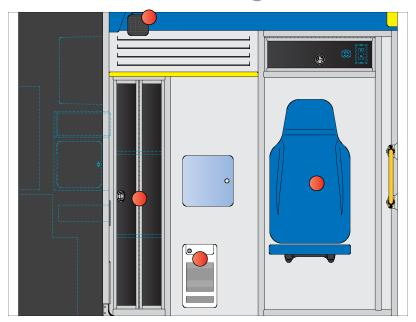
Replace upper ALS compartment

NS-INT-FW-0191 • Storage cabinet with countertop, shelf and two hinge doors, located below pass-through (with 45° compartment)

NS-ELEC-0003 • Additional 120 Vac outlet



Pass-through 05





Descriptions

NS-INT-FW-0194 • Flip-up seat on front ALS compartment

Remove all ALS doors, exterior access only

NS-INT-FW-0168 • 45° storage compartment with shelves

Custom note for MX164 and MXP150, standard for MX170 and MXP170

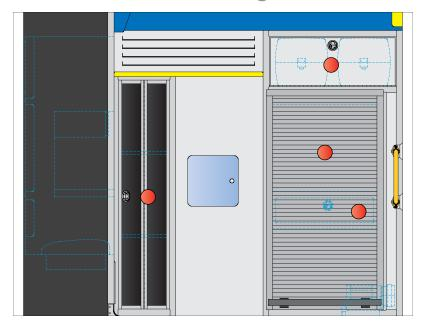
NS-HVAC-0082 • Auxiliary 120 Vac heater

NS-ELEC-0195 • Speaker for communication radio





Pass-through 06





Descriptions

NS-INT-FW-0196 • Lockable compartment for Plano 747 Trauma Box
 NS-INT-FW-0168 • 45° storage compartment with shelves

 Custom note for MX164 and MXP150, standard for MX170 and MXP170

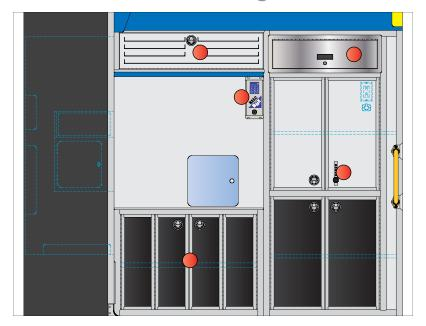
 NS-INT-FW-0184 • Storage drawer located behind roll-up door

 Dimensions can be different for MX164, MX170, MXP150 and MXP170

 NS-INT-FW-0193 • Roll-up door for ¾ ALS compartment



Pass-through 07





Descriptions

NS-INT-FW-0197 • Storage cabinet with countertop, shelf and two hinge doors, located below pass-through (no 45° compartment)

NS-INT-FW-0167 • Access door with handle for communication radio compartment

NS-INT-FW-0179 • Medi-Kool climate control compartment, Demers custom size

Replace lockable storage cabinet

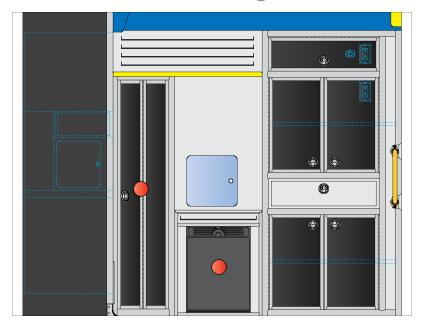
NS-ACC-0089 • Kaba Simplex 9600

Replace standard Southco latch

NS-ACC-0114 • Narc Box compartment



Pass-through 08





Descriptions

NS-INT-FW-0198

• Norcold refrigerator, model DE-0740, integrated in cabinet below pass-through (with 45° compartment)

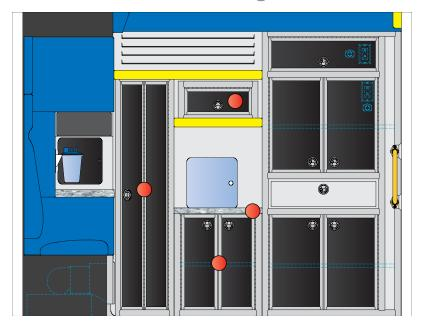
NS-INT-FW-0168

• 45° storage compartment with shelves

Custom note for MX164 and MXP150, standard for MX170 and MXP170



Pass-through 09





Descriptions

NS-INT-FW-0199

• Additional storage cabinet above pass-through with flip-up door (with 45° compartment)

NS-INT-FW-0191

• Storage cabinet with countertop, shelf and two hinge doors, located below pass-through (with 45° compartment)

NS-INT-FW-0168

• 45° storage compartment with shelves

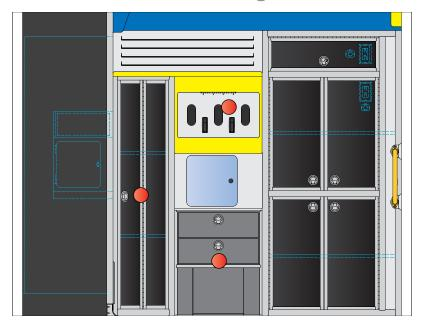
Custom note for MX164 and MXP150, standard for MX170 and MXP170

NS-ACC-0200

• Demers Premium countertop (solid surface) of front wall cabinet (with 45° compartment)



Pass-through 10





Descriptions

NS-INT-FW-0201

• Three gloves holders located above pass-through

NS-INT-FW-0202

• Cabinet with countertop, two drawers and waste flip-down container, below pass-through (with 45° compartment)

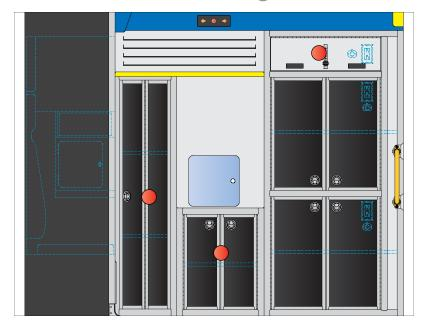
NS-INT-FW-0168

• 45° storage compartment with shelves

Custom note for MX164 and MXP150, standard for MX170 and MXP170



Pass-through 11





Descriptions

NS-INT-FW-0191 • Sto

• Storage cabinet with countertop, shelf and two hinge doors, located below pass-through (with 45° compartment)

NS-INT-FW-0168

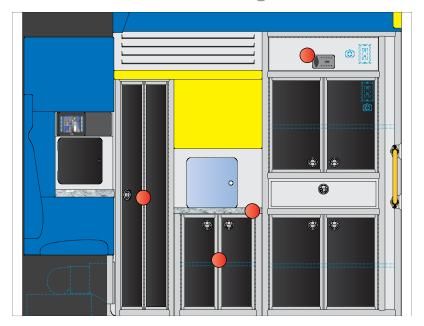
• 45° storage compartment with shelves

Custom note for MX164 and MXP150, standard for MX170 and MXP170

NS-ACC-0089

• Kaba Simplex 9600

Pass-through 12





Descriptions

NS-INT-FW-0191 • Stor

• Storage cabinet with countertop, shelf and two hinge doors, located below pass-through (with 45° compartment)

NS-INT-FW-0168

• 45° storage compartment with shelves

Custom note for MX164 and MXP150, standard for MX170 and MXP170

NS-ACC-0200

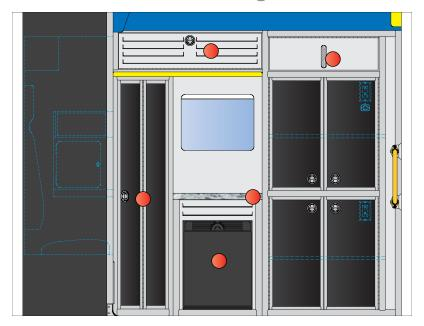
• Demers Premium countertop (solid surface) of front wall cabinet (with 45° compartment)

NS-ACC-0203

• Supra Touchpoint Keyless push-button



Pass-through 13





Descriptions

NS-INT-FW-0167

• Access door with handle for communication radio compartment

NS-INT-FW-0198

• Norcold refrigerator, model DE-0740, integrated in cabinet below pass-through (with 45° compartment)

NS-INT-FW-0168

• 45° storage compartment with shelves

Custom note for MX164 and MXP150, standard for MX170 and MXP170

NS-ACC-0200

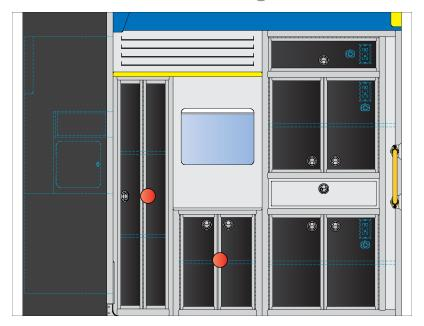
• Demers Premium countertop (solid surface) of front wall cabinet (with 45° compartment)

NS-ACC-0204

• Codelock CL1007 electronic camlock



Pass-through 14





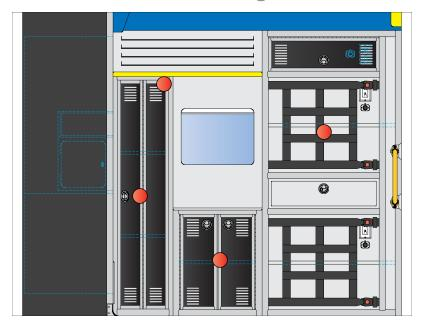
Descriptions

NS-INT-FW-0168 • 45° storage compartment with shelves

Custom note for MX164 and MXP150, standard for MX170 and MXP170

NS-INT-FW-0191 • Storage cabinet with countertop, shelf and two hinge doors, located below pass-through (with 45° compartment)

Pass-through 15





Descriptions

NS-INT-FW-0168 • 45° storage compartment with shelves

Custom note for MX164 and MXP150, standard for MX170 and MXP170

NS-INT-FW-0191
 Storage cabinet with countertop, shelf and two hinge doors, located below pass-through (with 45° compartment)
 Replace door by retaining net with belt buckles

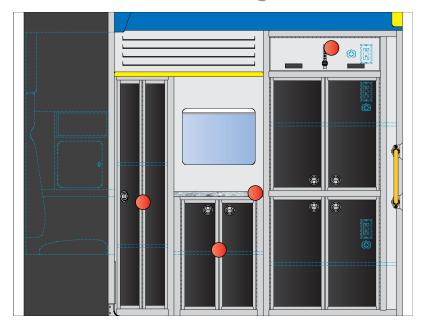
NC 400 0101

NS-ACC-0121 • Cut slots on windows and doors





Pass-through 16





Descriptions

NS-INT-FW-0191 • Storage cabinet with countertop, shelf and two hinge doors, located below pass-through (with 45° compartment)

NS-INT-FW-0168 • 45° storage compartment with shelves

Custom note for MX164 and MXP150, standard for MX170 and MXP170

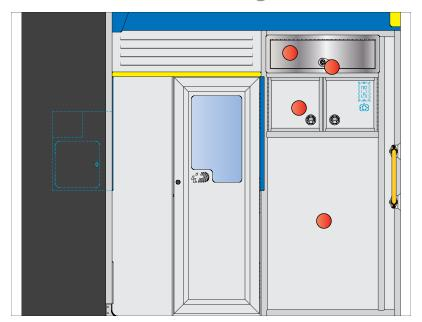
NS-ACC-0089 • Kaba Simplex 9600

Replace standard Southco latch

NS-ACC-0200 • Demers Premium countertop (solid surface) of front wall cabinet (with 45° compartment)



Walk-through 01





Descriptions

NS-INT-FW-0206 • Remove interior access doors for ALS compartment, exterior access only

NS-INT-FW-0207 • Solid aluminium ALS doors with vertical hinge No polycarbonate see-through window

NS-INT-FW-0179 • Medi-Kool climate control compartment, Demers custom size

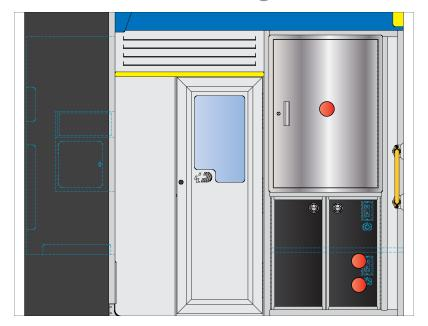
Replace lockable storage cabinet

NS-ACC-0208 • Kaba Simplex 900 series





Walk-through 02





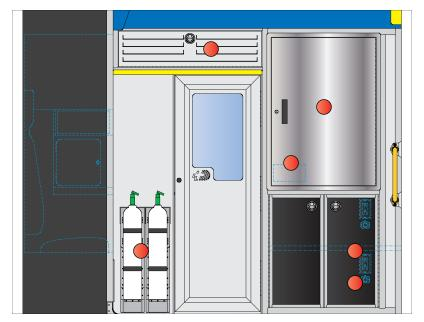
Descriptions

NS-INT-FW-0180 • XL Medi-Kool climate control compartment, Demers custom size

Replace lockable storage cabinet, upper ALS compartment and drawer

NS-ELEC-0003 • Additional 120 Vac outlet
NS-ELEC-0054 • Additional 12 Vdc outlet

Walk-through 03





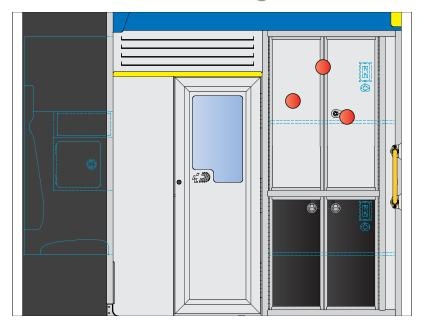
Descriptions

NS-INT-FW-0167
 Access door with handle for communication radio compartment
 NS-INT-FW-0180
 XL Medi-Kool climate control compartment, Demers custom size
 Replace lockable storage cabinet, upper ALS compartment and drawer
 NS-ACC-0209
 Medi-Kool small Lock Box
 Located inside Medi-Kool compartment
 NS-OXY-0210
 Two additional vertical support for oxygen cylinder, size "E"

NS-ELEC-0003 • Additional 120 Vac outlet
NS-ELEC-0054 • Additional 12 Vdc outlet



Walk-through 04





Descriptions

NS-INT-FW-0211 • XL upper ALS compartment

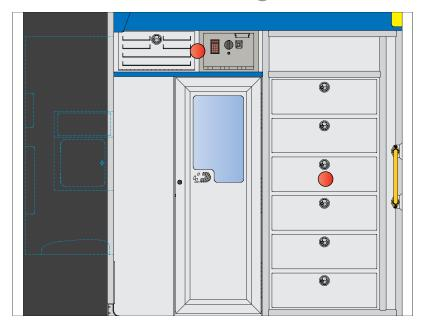
Delete lockable storage cabinet and storage drawer

NS-INT-FW-0207 • Solid aluminium ALS doors with vertical hinge

No polycarbonate see-through window

NS-ACC-0208 • Kaba Simplex 900 series

Walk-through 05





Descriptions

NS-INT-FW-0212 • Six storage drawers located in ALS compartment, interior access only

Dimensions can be different for MX164, MX170, MXP150 and MXP170 No exterior access

NS-INT-FW-0213 • Knox MedVault2 narcotics locker with access door with handle for communication radio compartment





Walk-through 06





Descriptions

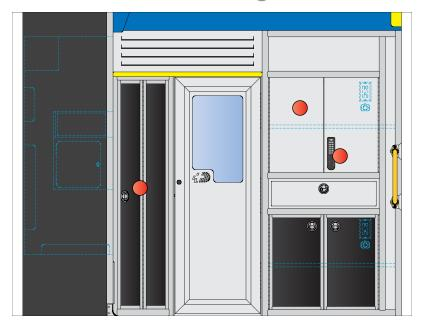
NS-INT-FW-0169 • Knox MedVault2 narcotics locker located at top of the 45° storage compartment
Only available with 45° storage compartment

NS-INT-FW-0168 • 45° storage compartment with shelves

Custom note for MX164 and MXP150, standard for MX170 and MXP170

NS-INT-FW-0171 • Roll-up door for entire ALS compartment

Walk-through 07





Descriptions

NS-INT-FW-0207 • Solid aluminium ALS doors with vertical hinge

No polycarbonate see-through window

NS-INT-FW-0168 • 45° storage compartment with shelves

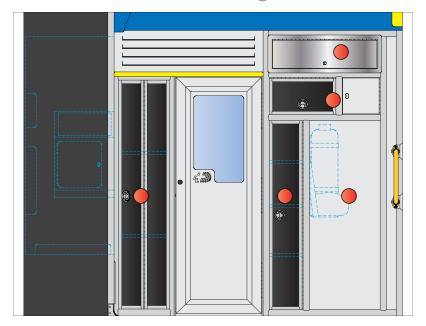
Custom note for MX164 and MXP150, standard for MX170 and MXP170

NS-ACC-0214 • CompX lock, 100 series





Walk-through 08





Descriptions

NS-INT-FW-0215 • Narrow storage compartment with three shelves and vertical hinge door Significant reduction the size of the ALS compartment

NS-INT-FW-0216 • Storage compartment with flip-up door and lockable compartmentwith vertical hinge door. Interior access only

NS-INT-FW-0206 • Remove interior access doors for ALS compartment, exterior access only

NS-INT-FW-0168 • 45° storage compartment with shelves

Custom note for MX164 and MXP150, standard for MX170 and MXP170

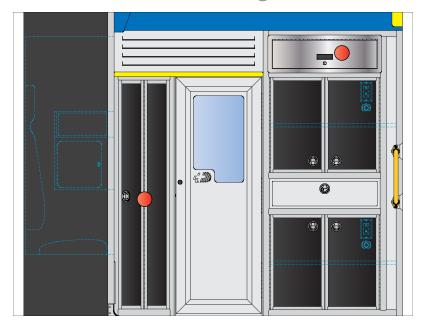
NS-INT-FW-0179 • Medi-Kool climate control compartment, Demers custom size

Replace lockable storage cabinet





Walk-through 09





Descriptions

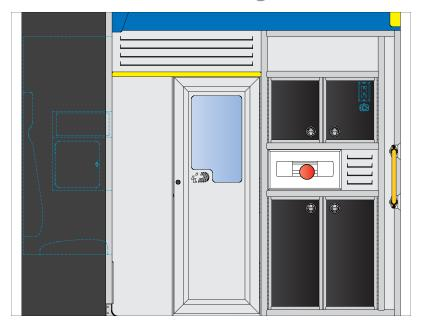
NS-INT-FW-0168 • 45° storage compartment with shelves

Custom note for MX164 and MXP150, standard for MX170 and MXP170

NS-INT-FW-0179 • Medi-Kool climate control compartment, Demers custom size

Replace lockable storage cabinet

Walk-through 10





Descriptions

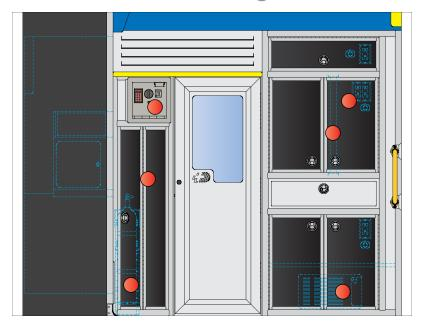
NS-INT-FW-0217

• Waeco Cooling Drawer, model CD-20

Replace standard ALS drawer and reduce height of the upper ALS compartment



Walk-through 11





Descriptions

NS-INT-FW-0169 • Knox MedVault2 narcotics locker located at top of the 45° storage compartment

Only available with 45° storage compartment

NS-INT-FW-0168 • 45° storage compartment with shelves

Custom note for MX164 and MXP150, standard for MX170 and MXP170

NS-ACC-0005 • Additional I.V. pole

NS-HVAC-0082 • Auxiliary 120 Vac heater

NS-OXY-0218 • One additional vertical support for oxygen cylinder, size "E"

NS-ELEC-0003 • Additional 120 Vac outlet





To learn more about our products and for a detailed list of available features, visit www.demers-ambulances.com

Or, contact us directly at **1-800-363-7591** to speak to one of our sales representatives or to be redirected to your local dealer.







THE DEMERS DIFFERENCE

For 55 years running, we've been driven by the philosophy that every single detail counts towards making a superior vehicle. Our continual engineering enhancements, improvements and innovations make Demers' ambulances some of the safest on the road. Building on detail after detail, our ambulances have also achieved the best dollar-for-dollar value: ingenious design, ergonomics and our award-winning ECOSmart system contribute to the lowest total cost of ownership in the industry. Demers' details make outstanding ambulances that consistently exceed expectations. Ambulances engineered to keep your people safe-so they can keep on saving lives. Demand Demers.



facebook.com/demersambulances















